# SCHOOL PERFORMANCE FACT SHEET CALENDAR YEARS 2021 & 2022

Joint Bachelor of Arts, International Policy and Development 6 semesters

#### **On-Time Completion Rates (Graduation Rates)**

Includes data for the two calendar years prior to reporting.

Calendar Year	Number of Students Who Began the Program	Students Available for Graduation	Number of On- Time Graduates	On-Time Completion Rate
2021	0	0	0	0
2022	0	0	0	0

Student's Initials:	Date:		
Initial only after y	ou have had sufficient ti	me to read and understar	nd the information.

#### Job Placement Rates (includes data for the two calendar years prior to reporting)

Calendar Year	Number of Students Who Began Program	Number of Graduates	Graduates Available for Employment	Graduates Employed in the Field	Placement Rate % Employed in the Field
2021	0	0	0	0	0
2022	0	0	0	0	0

You may obtain from the institution a list of the employment positions determined to be in the field for which a student received education and training by contacting your academic advisor or a campus staff member.

#### Gainfully Employed Categories (includes data for the two calendar years prior to reporting)

# Part-Time vs. Full-Time Employment

Calendar Year	Graduate Employed in the Field 20-29 Hours Per Week	Graduates Employed in the Field at Least 30 Hours Per Week	Total Graduates Employed in the Field
2021	0	0	0
2022	0	0	0

# Single Position vs. Concurrent Aggregated Position

Calendar Year	Graduates Employed in the Field in a Single Position	Graduates Employed in the Field in Concurrent Aggregated Positions	Total Graduates Employed in the Field
2021	0	0	0
2022	0	0	0



#### **Self-Employed / Freelance Position**

Calendar Year	Graduates Employed who are Self-	Total Graduates	
	Employed or Working Freelance	Employed in the Field	
2021	0	0	
2022	0	0	

#### **Institutional Employment**

Calendar Year	Graduates Employed in the Field who are Employed by the Institution, an Employer Owned by the Institution, or an Employer who Shares Ownership with the Institution.	Total Graduates Employed in the Field
2021	0	0
2022	0	0

Student's Initials	:Date:	
Initial only after y	ou have had suff	ficient time to read and understand the information.

# License Examination Passage Rates (includes data for the two calendar years prior to reporting)

Calendar Year	Number of Graduates in Calendar Year	Number of Graduates Taking Exam	Number Who Passed First Available Exam	Number Who Failed First Available Exam	Passage Rate
2021	0	0	0	0	N/A
2022	0	0	0	0	N/A

Licensure examination passage data is not available from the state agency administering the examination. We are unable to collect data from # graduates.

Student's Initials:	Date:	
Initial only after yo	ou have had sufficient time	to read and understand the information.


# Salary and Wage Information (includes data for the two calendar years prior to reporting)

Annual salary and wages reported for graduates employed in the field.

	, ,	•	. ,				
Calendar	Graduates	Graduates	\$20,001	\$35,001	\$40,001	\$45,001	No Salary
Year	Available for	Employed in	-	-	-	-	Information
	Employment	Field	\$25,000	\$40,000	\$45,000	\$50,000	Reported
2021	0	0	0	0	0	0	0
2022	0	0	0	0	0	0	0

A list of sources used to substantiate salary disclosures is available from the school by contacting your academic advisor or a campus staff member.

Student's Initials:	Date:
Initial only after you have	e had sufficient time to read and understand the information.
	Cost of Educational Program
	<del></del>
Total charges for the progr	ram for students completing on-time in 2021: \$127,902. Additional charges may be incurred if
the program is not comple	
Total charges for the progr	ram for students completing on-time in 2022: \$134,298. Additional charges may be incurred if
the program is not comple	ted on-time.
Ctudoutle luitiele.	Data
	Date:
Initial only after you have	e had sufficient time to read and understand the information.



# **Federal Student Loan Debt**

Calendar Year(s)	Most recent three year cohort default rate, as reported by the United State Department of Educatio n.1	The percentage of enrolled students receiving federal student loans to pay for this program.	The average amount of federal student loan debt of graduates who took out federal student loans at this institution.	The percentage of graduates who took out federal student loans to pay for this program.		
2021	0.1%	43%	\$62,530	51%		
2022	0%	41%	\$0	0%		
the percentage of this school's students who were more than 270 days (9 months) behind on their federal student loans within three years of when the first payment was due. This is the most recent CDR reported by the U.S. Department of Education.  Student's Initials:  Date: Initial only after you have had sufficient time to read and understand the information.  This fact sheet is filed with the Bureau for Private Postsecondary Education. Regardless of any information you may have relating to completion rates, placement rates, starting salaries, or license exam passage rates, this fact sheet contains the information as calculated pursuant to state law.  Any questions a student may have regarding this fact sheet that have not been satisfactorily answered by the institution may be directed to the Bureau for Private Postsecondary Education at 2535 Capitol Oaks Drive, Suite 400, Sacramento, CA 95833,						
Student Name - P	toll-free telephone numbe		riax (310) 200-1037.			
Student Signature Date						
20						
Jeff Dayton-John	son		11/19/2	2023		
	School C	official	Date			



#### **Definitions**

- "Number of Students Who Began the Program" means the number of students who began a program who were scheduled to complete the program within 100% of the published program length within the reporting calendar year and excludes all students who cancelled during the cancellation period.
- "Students Available for Graduation" is the number of students who began the program minus the number of students who have died, been incarcerated, or been called to active military duty.
- "Number of On-time Graduates" is the number of students who completed the program within 100% of the published program length within the reporting calendar year.
- "On-time Completion Rate" is the number of on-time graduates divided by the number of students available for graduation.
- "150% Graduates" is the number of students who completed the program within 150% of the program length (includes on-time graduates).
- "150% Completion Rate" is the number of students who completed the program in the reported calendar year within 150% of the published program length, including on-time graduates, divided by the number of students available for graduation.
- "Graduates Available for Employment" means the number of graduates minus the number of graduates unavailable for employment.
- "Graduates Unavailable for Employment" means the graduates who, after graduation, die, become incarcerated, are
  called to active military duty, are international students that leave the United States or do not have a visa allowing
  employment in the United States, or are continuing their education in an accredited or bureau-approved
  postsecondary institution.
- "Graduates Employed in the Field" means graduates who beginning within six months after a student completes the
  applicable educational program are gainfully employed, whose employment has been reported, and for whom the
  institution has documented verification of employment. For occupations for which the state requires passing an
  examination, the six months period begins after the announcement of the examination results for the first examination
  available after a student completes an applicable educational program.
- "Placement Rate Employed in the Field" is calculated by dividing the number of graduates gainfully employed in the field by the number of graduates available for employment.
- "Number of Graduates Taking Exam" is the number of graduates who took the first available exam in the reported calendar year.



- student completed a program.
- "Passage Rate" is calculated by dividing the number of graduates who passed the exam by the number of graduates who took the reported licensing exam.
- "Number Who Passed First Available Exam" is the number of graduates who took and passed the first available licensing exam after completing the program.
- "Salary" is as reported by graduate or graduate's employer.
- "No Salary Information Reported" is the number of graduates for whom, after making reasonable attempts, the school was not able to obtain salary information.

#### STUDENT'S RIGHT TO CANCEL

#### STUDENT'S RIGHT TO CANCEL

Students have the right to cancel their enrollment without any penalty or obligations and receive a full refund of charges paid through attendance at the first class session, or the seventh day after enrollment, whichever is later. After the end of the cancellation period, you also have the right to stop school at any time; and you have the right to receive a pro rata refund if you have completed 60 per cent or less of the scheduled days in the current payment period in your program through the last day of attendance.

A student who wishes to withdraw from the Middlebury Institute for academic or personal reasons may petition to do so at any time before the end of any semester. The petition may be obtained from the Records Office. Any refund of tuition will be based on the date of withdrawal. If you are using federal student financial aid funds to pay any portion of your tuition, you are only entitled to a refund of moneys not paid from federal student financial aid program funds. Cancellation shall occur when the student gives a dated, written notice of cancellation to MIIS. The written notice of cancellation, if sent by mail, is effective when deposited in the mail, properly addressed with postage prepaid, and does not require any particular form, so long as it is signed and dated. The student should keep proof of delivery from the post office until any tuition refund is received. If you are using federal student financial aid funds to pay any portion of your tuition, you are only entitled to a refund of moneys not paid from federal student financial aid program funds.

For the purpose of determining a refund under this section, a student shall be deemed to have withdrawn from a program of instruction when any of the following occurs:

- The student notifies the institution of the student's withdrawal or as of the date of the student's withdrawal, whichever is later.
- The institution terminates the student's enrollment for failure to maintain satisfactory progress; failure to abide
  by the rules and regulations of the institution; absences in excess of maximum set forth by the institution;
  and/or failure to meet financial obligations to the School.

NOTICE: YOU MAY ASSERT AGAINST THE HOLDER OF THE PROMISSORY NOTE YOU SIGNED IN ORDER TO FINANCE THE COST OF THE EDUCATIONAL PROGRAM ALL OF THE CLAIMS AND DEFENSES THAT YOU COULD ASSERT AGAINST THIS INSTITUTION, UP TO THE AMOUNT YOU HAVE ALREADY PAID UNDER THE PROMISSORY NOTE.

# SCHOOL PERFORMANCE FACT SHEET CALENDAR YEARS 2021 & 2022

Joint Bachelor of Arts, International Policy and Development 6 semesters

#### **On-Time Completion Rates (Graduation Rates)**

Includes data for the two calendar years prior to reporting.

Calendar Year	Number of Students Who Began the Program	Students Available for Graduation	Number of On- Time Graduates	On-Time Completion Rate
2021	0	0	0	0
2022	6	6	5	83%

Student's Initials	:Date:	
Initial only after y	ou have had sufficient tin	ne to read and understand the information.

#### Job Placement Rates (includes data for the two calendar years prior to reporting)

Calendar	Number of	Number of	Graduates	Graduates	Placement Rate %
Year	Students Who	Graduates	Available for Employment	Employed in the Field	Employed in the Field
	Began				
	Program				
2021	0	0	0	0	0
2022	6	5	5	0	0

You may obtain from the institution a list of the employment positions determined to be in the field for which a student received education and training by contacting your academic advisor or a campus staff member.

# Gainfully Employed Categories (includes data for the two calendar years prior to reporting)

# Part-Time vs. Full-Time Employment

Calendar Year	Graduate Employed in the Field 20-29 Hours Per Week	Graduates Employed in the Field at Least 30 Hours Per Week	Total Graduates Employed in the Field
2021	0	0	0
2022	0	0	0

# Single Position vs. Concurrent Aggregated Position

Calendar Year	Graduates Employed in the Field in a Single Position	Graduates Employed in the Field in Concurrent Aggregated Positions	Total Graduates Employed in the Field
2021	0	0	0
2022	0	0	0



#### Self-Employed / Freelance Position

Calendar Year	Graduates Employed who are Self-	Total Graduates
	Employed or Working Freelance	Employed in the Field
2021	0	0
2022	0	0

#### **Institutional Employment**

Calendar Year	Graduates Employed in the Field who are Employed by the Institution, an Employer Owned by the Institution, or an Employer who Shares Ownership with the Institution.	Total Graduates Employed in the Field
2021	0	0
2022	0	0

Student's Initials:	Date:	
Initial only after v	ou have had sufficie	ent time to read and understand the information.

# License Examination Passage Rates (includes data for the two calendar years prior to reporting)

Calendar Year	Number of Graduates in Calendar Year	Number of Graduates Taking Exam	Number Who Passed First Available Exam	Number Who Failed First Available Exam	Passage Rate
2021	0	0	0	0	N/A
2022	0	0	0	0	N/A

Licensure examination passage data is not available from the state agency administering the examination. We are unable to collect data from # graduates.

Student's Initials:	Date:	
Initial only after yo	ou have had sufficient time	to read and understand the information.

# Salary and Wage Information (includes data for the two calendar years prior to reporting)

Annual salary and wages reported for graduates employed in the field.

	<u> </u>						
Calendar	Graduates	Graduates	\$20,001	\$35,001	\$40,001	\$45,001	No Salary
Year	Available for	Employed in	-	-	-	-	Information
	Employment	Field	\$25,000	\$40,000	\$45,000	\$50,000	Reported
2021	0	0	0	0	0	0	0
2022	0	0	0	0	0	0	0

A list of sources used to substantiate salary disclosures is available from the school by contacting your academic advisor or a campus staff member.

Initial only after you have had sufficient time to read and understand the information.				
urred if				
urred if				



# **Federal Student Loan Debt**

	Calendar Year(s)	Most recent three year cohort default rate, as reported by the United State Department of Educatio n.1	The percentage of enrolled students receiving federal student loans to pay for this program.	The average amount of federal student loan debt of graduates who took out federal student loans at this institution.	The percentage of graduates who took out federal student loans to pay for this program.
Ī	2021	0.1%	43%	\$62,530	51%
	2022	0%	41%	\$83,760	100%
tl tl	he percentage of hree years of wh Student's Initia	f this school's students when the first payment was	o were more than 270 odue. This is the most re	days (9 months) behind decent CDR reported by the	ohort Default Rate (CDR). It shows on their federal student loans within the U.S. Department of Education.
rel	ating to complet		s, starting salaries, or	<del>-</del>	of any information you may have rates, this fact sheet contains the
be	directed to the E	•	condary Education at 2	535 Capitol Oaks Drive,	ily answered by the institution may Suite 400, Sacramento, CA 95833,
	Student Name - Pr	rint			
	Student Signature			Date	
	20				
	Jeff Dayton-Johns			11/19/2	2023
		School C	fficial	Date	



#### **Definitions**

- "Number of Students Who Began the Program" means the number of students who began a program who were scheduled to complete the program within 100% of the published program length within the reporting calendar year and excludes all students who cancelled during the cancellation period.
- "Students Available for Graduation" is the number of students who began the program minus the number of students who have died, been incarcerated, or been called to active military duty.
- "Number of On-time Graduates" is the number of students who completed the program within 100% of the published program length within the reporting calendar year.
- "On-time Completion Rate" is the number of on-time graduates divided by the number of students available for graduation.
- "150% Graduates" is the number of students who completed the program within 150% of the program length (includes on-time graduates).
- "150% Completion Rate" is the number of students who completed the program in the reported calendar year within 150% of the published program length, including on-time graduates, divided by the number of students available for graduation.
- "Graduates Available for Employment" means the number of graduates minus the number of graduates unavailable for employment.
- "Graduates Unavailable for Employment" means the graduates who, after graduation, die, become incarcerated, are
  called to active military duty, are international students that leave the United States or do not have a visa allowing
  employment in the United States, or are continuing their education in an accredited or bureau-approved
  postsecondary institution.
- "Graduates Employed in the Field" means graduates who beginning within six months after a student completes the
  applicable educational program are gainfully employed, whose employment has been reported, and for whom the
  institution has documented verification of employment. For occupations for which the state requires passing an
  examination, the six months period begins after the announcement of the examination results for the first examination
  available after a student completes an applicable educational program.
- "Placement Rate Employed in the Field" is calculated by dividing the number of graduates gainfully employed in the field by the number of graduates available for employment.
- "Number of Graduates Taking Exam" is the number of graduates who took the first available exam in the reported calendar year.



- student completed a program.
- "Passage Rate" is calculated by dividing the number of graduates who passed the exam by the number of graduates who took the reported licensing exam.
- "Number Who Passed First Available Exam" is the number of graduates who took and passed the first available licensing exam after completing the program.
- "Salary" is as reported by graduate or graduate's employer.
- "No Salary Information Reported" is the number of graduates for whom, after making reasonable attempts, the school was not able to obtain salary information.

#### STUDENT'S RIGHT TO CANCEL

#### STUDENT'S RIGHT TO CANCEL

Students have the right to cancel their enrollment without any penalty or obligations and receive a full refund of charges paid through attendance at the first class session, or the seventh day after enrollment, whichever is later. After the end of the cancellation period, you also have the right to stop school at any time; and you have the right to receive a pro rata refund if you have completed 60 per cent or less of the scheduled days in the current payment period in your program through the last day of attendance.

A student who wishes to withdraw from the Middlebury Institute for academic or personal reasons may petition to do so at any time before the end of any semester. The petition may be obtained from the Records Office. Any refund of tuition will be based on the date of withdrawal. If you are using federal student financial aid funds to pay any portion of your tuition, you are only entitled to a refund of moneys not paid from federal student financial aid program funds. Cancellation shall occur when the student gives a dated, written notice of cancellation to MIIS. The written notice of cancellation, if sent by mail, is effective when deposited in the mail, properly addressed with postage prepaid, and does not require any particular form, so long as it is signed and dated. The student should keep proof of delivery from the post office until any tuition refund is received. If you are using federal student financial aid funds to pay any portion of your tuition, you are only entitled to a refund of moneys not paid from federal student financial aid program funds.

For the purpose of determining a refund under this section, a student shall be deemed to have withdrawn from a program of instruction when any of the following occurs:

- The student notifies the institution of the student's withdrawal or as of the date of the student's withdrawal, whichever is later.
- The institution terminates the student's enrollment for failure to maintain satisfactory progress; failure to abide
  by the rules and regulations of the institution; absences in excess of maximum set forth by the institution;
  and/or failure to meet financial obligations to the School.

NOTICE: YOU MAY ASSERT AGAINST THE HOLDER OF THE PROMISSORY NOTE YOU SIGNED IN ORDER TO FINANCE THE COST OF THE EDUCATIONAL PROGRAM ALL OF THE CLAIMS AND DEFENSES THAT YOU COULD ASSERT AGAINST THIS INSTITUTION, UP TO THE AMOUNT YOU HAVE ALREADY PAID UNDER THE PROMISSORY NOTE.

# SCHOOL PERFORMANCE FACT SHEET CALENDAR YEARS 2021 & 2022

# Master of Arts, Conference Interpretation 4 semesters

#### **On-Time Completion Rates (Graduation Rates)**

Includes data for the two calendar years prior to reporting.

Calendar Year	Number of Students Who Began the Program	Students Available for Graduation	Number of On- Time Graduates	On-Time Completion Rate
2021	27	27	20	74%
2022	24	24	16	67%

Student's Initials:	_Date:
Initial only after you have ha	ad sufficient time to read and understand the information.

#### Job Placement Rates (includes data for the two calendar years prior to reporting)

Calendar	Number of	Number of	Graduates	Graduates	Placement Rate %
Year	Students	Graduates	Available for	Employed in the	Employed in the
	Who		Employment	Field	Field
	Began				
	Program				
2021	18	18	18	0	0
2022	24	22	22	0	0

You may obtain from the institution a list of the employment positions determined to be in the field for which a student received education and training by contacting your academic advisor or a campus staff member.

# Gainfully Employed Categories (includes data for the two calendar years prior to reporting)

# Part-Time vs. Full-Time Employment

Calendar Year	Graduate Employed in the Field 20-29 Hours Per Week	Graduates Employed in the Field at Least 30 Hours Per Week	Total Graduates Employed in the Field
2021	0	0	0
2022	0	0	0

# Single Position vs. Concurrent Aggregated Position

Calendar Year	Graduates Employed in the Field in a Single Position	Graduates Employed in the Field in Concurrent Aggregated Positions	Total Graduates Employed in the Field
2021	0	0	0
2022	0	0	0



# Self-Employed / Freelance Position

Calendar Year	Graduates Employed who are Self-	Total Graduates
	Employed or Working Freelance	Employed in the Field
2021	0	0
2022	0	0

#### **Institutional Employment**

Calendar Year	Graduates Employed in the Field who are Employed by the Institution, an Employer Owned by the Institution, or an Employer who Shares Ownership with the Institution.	Total Graduates Employed in the Field
2021	0	0
2022	0	0

Student's Initials:	
Initial only after you have ha	ad sufficient time to read and understand the information.

# License Examination Passage Rates (includes data for the two calendar years prior to reporting)

Calendar Year	Number of Graduates in Calendar Year	Number of Graduates Taking Exam	Number Who Passed First Available Exam	Number Who Failed First Available Exam	Passage Rate
2021	0	0	0	0	N/A
2022	0	0	0	0	N/A

Licensure examination passage data is not available from the state agency administering the examination. We are unable to collect data from # graduates.

Student's Initials:	Date:	
Initial only after y	ou have had sufficient tir	me to read and understand the information.

# Salary and Wage Information (includes data for the two calendar years prior to reporting)

Annual salary and wages reported for graduates employed in the field.

		•		_			
Calendar	Graduates	Graduates	\$20,001	\$35,001	\$40,001	\$45,001	No Salary
Year	Available for	Employed in	-	-	-	-	Information
	Employment	Field	\$25,000	\$40,000	\$45,000	\$50,000	Reported
2021	0	0	0	0	0	0	0
2022	0	0	0	0	0	0	0

A list of sources used to substantiate salary disclosures is available from the school by contacting your academic advisor or a campus staff member.


Student's Initials:Date:
Initial only after you have had sufficient time to read and understand the information.
Cost of Educational Program
Total charges for the program for students completing on-time in 2020: \$85,268. Additional charges may be incurred if the program is not completed on-time.
Total charges for the program for students completing on-time in 2021: \$89,532. Additional charges may be incurred if the program is not completed on-time.
Student's Initials:Date: Initial only after you have had sufficient time to read and understand the information.



# Federal Student Loan Debt

Calendar Year(s)	Most recent three year cohort default rate, as reported by the United State Department of Educatio n.1	The percentage of enrolled students receiving federal student loans to pay for this program.	The average amount of federal student loan debt of graduates who took out federal student loans at this institution.	The percentage of graduates who took out federal student loans to pay for this program.
2021	0.1%	43%	\$62,530	51%
2022	0%	41%	\$53,072	14%

	-				
	the percentage o	f this school's students who	were more than 270	days (9 months) behind	cohort Default Rate (CDR). It show on their federal student loans withi the U.S. Department of Education.
	Student's Initia Initial only afte	als:Date: r you have had sufficient	time to read and und	derstand the informati	on.
re	lating to comple		s, starting salaries, or	•	s of any information you may have rates, this fact sheet contains the
be	e directed to the B		ondary Education at 2	535 Capitol Oaks Drive	rily answered by the institution ma , Suite 400, Sacramento, CA 95833
	Student Name - P	rint			
	Student Signature			Date	
	20				
	Jeff Dayton-Johns	son		11/19/	2023
		School Of	ficial	Date	
					Dago 6 of



#### **Definitions**

- "Number of Students Who Began the Program" means the number of students who began a program who were scheduled to complete the program within 100% of the published program length within the reporting calendar year and excludes all students who cancelled during the cancellation period.
- "Students Available for Graduation" is the number of students who began the program minus the number of students who have died, been incarcerated, or been called to active military duty.
- "Number of On-time Graduates" is the number of students who completed the program within 100% of the published program length within the reporting calendar year.
- "On-time Completion Rate" is the number of on-time graduates divided by the number of students available for graduation.
- "150% Graduates" is the number of students who completed the program within 150% of the program length (includes on-time graduates).
- "150% Completion Rate" is the number of students who completed the program in the reported calendar year within 150% of the published program length, including on-time graduates, divided by the number of students available for graduation.
- "Graduates Available for Employment" means the number of graduates minus the number of graduates unavailable for employment.
- "Graduates Unavailable for Employment" means the graduates who, after graduation, die, become incarcerated, are
  called to active military duty, are international students that leave the United States or do not have a visa allowing
  employment in the United States, or are continuing their education in an accredited or bureau-approved
  postsecondary institution.
- "Graduates Employed in the Field" means graduates who beginning within six months after a student completes the
  applicable educational program are gainfully employed, whose employment has been reported, and for whom the
  institution has documented verification of employment. For occupations for which the state requires passing an
  examination, the six months period begins after the announcement of the examination results for the first examination
  available after a student completes an applicable educational program.
- "Placement Rate Employed in the Field" is calculated by dividing the number of graduates gainfully employed in the field by the number of graduates available for employment.
- "Number of Graduates Taking Exam" is the number of graduates who took the first available exam in the reported calendar year.



- student completed a program.
- "Passage Rate" is calculated by dividing the number of graduates who passed the exam by the number of graduates who took the reported licensing exam.
- "Number Who Passed First Available Exam" is the number of graduates who took and passed the first available licensing exam after completing the program.
- "Salary" is as reported by graduate or graduate's employer.
- "No Salary Information Reported" is the number of graduates for whom, after making reasonable attempts, the school was not able to obtain salary information.

#### STUDENT'S RIGHT TO CANCEL

#### STUDENT'S RIGHT TO CANCEL

Students have the right to cancel their enrollment without any penalty or obligations and receive a full refund of charges paid through attendance at the first class session, or the seventh day after enrollment, whichever is later. After the end of the cancellation period, you also have the right to stop school at any time; and you have the right to receive a pro rata refund if you have completed 60 per cent or less of the scheduled days in the current payment period in your program through the last day of attendance.

A student who wishes to withdraw from the Middlebury Institute for academic or personal reasons may petition to do so at any time before the end of any semester. The petition may be obtained from the Records Office. Any refund of tuition will be based on the date of withdrawal. If you are using federal student financial aid funds to pay any portion of your tuition, you are only entitled to a refund of moneys not paid from federal student financial aid program funds. Cancellation shall occur when the student gives a dated, written notice of cancellation to MIIS. The written notice of cancellation, if sent by mail, is effective when deposited in the mail, properly addressed with postage prepaid, and does not require any particular form, so long as it is signed and dated. The student should keep proof of delivery from the post office until any tuition refund is received. If you are using federal student financial aid funds to pay any portion of your tuition, you are only entitled to a refund of moneys not paid from federal student financial aid program funds.

For the purpose of determining a refund under this section, a student shall be deemed to have withdrawn from a program of instruction when any of the following occurs:

- The student notifies the institution of the student's withdrawal or as of the date of the student's withdrawal, whichever is later.
- The institution terminates the student's enrollment for failure to maintain satisfactory progress; failure to abide
  by the rules and regulations of the institution; absences in excess of maximum set forth by the institution;
  and/or failure to meet financial obligations to the School.

NOTICE: YOU MAY ASSERT AGAINST THE HOLDER OF THE PROMISSORY NOTE YOU SIGNED IN ORDER TO FINANCE THE COST OF THE EDUCATIONAL PROGRAM ALL OF THE CLAIMS AND DEFENSES THAT YOU COULD ASSERT AGAINST THIS INSTITUTION, UP TO THE AMOUNT YOU HAVE ALREADY PAID UNDER THE PROMISSORY NOTE.

#### SCHOOL PERFORMANCE FACT SHEET CALENDAR YEARS 2021 & 2022

# Master of Arts, International Education Management 3 semesters

#### **On-Time Completion Rates (Graduation Rates)**

Includes data for the two calendar years prior to reporting.

Calendar Year	Number of Students Who Began the Program	Students Available for Graduation	Number of On- Time Graduates	On-Time Completion Rate
2021	30	30	26	87%
2022	19	19	16	84%

Student's Initials:	Date:	
Initial only after v	ou have had sufficient time to	read and understand the information.

#### Job Placement Rates (includes data for the two calendar years prior to reporting)

Calendar Year	Number of Students Who Began Program	Number of Graduates	Graduates Available for Employment	Graduates Employed in the Field	Placement Rate % Employed in the Field
2021	30	30	30	0	0
2022	19	19	17	0	0

You may obtain from the institution a list of the employment positions determined to be in the field for which a student received education and training by contacting your academic advisor or a campus staff member.

# Gainfully Employed Categories (includes data for the two calendar years prior to reporting)

# Part-Time vs. Full-Time Employment

Calendar Year	Graduate Employed in the Field 20-29 Hours Per Week	Graduates Employed in the Field at Least 30 Hours Per Week	Total Graduates Employed in the Field
2021	0	0	0
2022	0	0	0

#### Single Position vs. Concurrent Aggregated Position

Calendar Year	Graduates Employed in the Field in a Single Position	Graduates Employed in the Field in Concurrent Aggregated Positions	Total Graduates Employed in the Field
2021	0	0	0
2022	0	0	0



# Self-Employed / Freelance Position

Calendar Year	Graduates Employed who are Self-	Total Graduates
	Employed or Working Freelance	Employed in the Field
2021	0	0
2022	0	0

#### **Institutional Employment**

Calendar Year	Graduates Employed in the Field who are Employed by the Institution, an Employer Owned by the Institution, or an Employer who Shares Ownership with the Institution.	Total Graduates Employed in the Field
2021	0	0
2022	0	0

Student's Initials:	Date:		
Initial only after you l	nave had sufficient t	time to read and understand the information	on.

# License Examination Passage Rates (includes data for the two calendar years prior to reporting)

Calendar	Number of	Number of	Number Who	Number Who	Passage
Year	Graduates in Calendar Year	Graduates Taking Exam	Passed First Available Exam	Failed First Available Exam	Rate
2021	0	0	0	0	N/A
2022	0	0	0	0	N/A

Licensure examination passage data is not available from the state agency administering the examination. We are unable to collect data from # graduates.

Student's Initials:	Date:	
Initial only after y	ou have had suffici	ent time to read and understand the information.

Student's Initials:

Middlebury Institute of International Studies at Monterey 460 Pierce Street Monterey, CA 93940 831-647-4000 | www.middlebury.edu/institute

# Salary and Wage Information (includes data for the two calendar years prior to reporting)

Annual salary and wages reported for graduates employed in the field.

Date:

	, , ,	U					
Calendar	Graduates	Graduates	\$20,001	\$35,001	\$40,001	\$45,001	No Salary
Year	Available for	Employed in	-	-	-	-	Information
	Employment	Field	\$25,000	\$40,000	\$45,000	\$50,000	Reported
2021	0	0	0	0	0	0	0
2022	0	0	0	0	0	0	0

A list of sources used to substantiate salary disclosures is available from the school by contacting your academic advisor or a campus staff member.

nitial only after you have had sufficient time to read and understand the information.					
Cost of Educational Program					
Total charges for the program for students completing on-time in 2021: \$63,951. Additional charges may be incurred if the program is not completed on-time.					
Total charges for the program for students completing on-time in 2022: \$67,149. Additional charges may be incurred if the program is not completed on-time.					
Student's Initials:Date: Initial only after you have had sufficient time to read and understand the information.					



# Federal Student Loan Debt

Calendar Year(s)	Most recent three year cohort default rate, as reported by the United State Department of Educatio n.1	The percentage of enrolled students receiving federal student loans to pay for this program.	The average amount of federal student loan debt of graduates who took out federal student loans at this institution.	The percentage of graduates who took out federal student loans to pay for this program.
2021	0.1%	43%	\$62,350	51%
2022	0%	41%	\$68,154	68%

	2022	0%	41%	\$68,154	68%
	the percentage o three years of wh Student's Initia	f this school's students who nen the first payment was d	were more than 270 oue. This is the most re	days (9 months) behind of ecent CDR reported by the	phort Default Rate (CDR). It shows on their federal student loans within the U.S. Department of Education.
re	elating to comple		s, starting salaries, or	<del>-</del>	of any information you may have rates, this fact sheet contains the
b	e directed to the I		ondary Education at 2	535 Capitol Oaks Drive,	ily answered by the institution may Suite 400, Sacramento, CA 95833,
	Student Name - P	rint			
	Student Signature			Date	
	20				
	Jeff Dayton-Johns	on		11/19/2	2023
		School Off	ficial	Date	
					Page 6 of 9



#### **Definitions**

- "Number of Students Who Began the Program" means the number of students who began a program who were scheduled to complete the program within 100% of the published program length within the reporting calendar year and excludes all students who cancelled during the cancellation period.
- "Students Available for Graduation" is the number of students who began the program minus the number of students who have died, been incarcerated, or been called to active military duty.
- "Number of On-time Graduates" is the number of students who completed the program within 100% of the published program length within the reporting calendar year.
- "On-time Completion Rate" is the number of on-time graduates divided by the number of students available for graduation.
- "150% Graduates" is the number of students who completed the program within 150% of the program length (includes on-time graduates).
- "150% Completion Rate" is the number of students who completed the program in the reported calendar year within 150% of the published program length, including on-time graduates, divided by the number of students available for graduation.
- "Graduates Available for Employment" means the number of graduates minus the number of graduates unavailable for employment.
- "Graduates Unavailable for Employment" means the graduates who, after graduation, die, become incarcerated, are
  called to active military duty, are international students that leave the United States or do not have a visa allowing
  employment in the United States, or are continuing their education in an accredited or bureau-approved
  postsecondary institution.
- "Graduates Employed in the Field" means graduates who beginning within six months after a student completes the
  applicable educational program are gainfully employed, whose employment has been reported, and for whom the
  institution has documented verification of employment. For occupations for which the state requires passing an
  examination, the six months period begins after the announcement of the examination results for the first examination
  available after a student completes an applicable educational program.
- "Placement Rate Employed in the Field" is calculated by dividing the number of graduates gainfully employed in the field by the number of graduates available for employment.
- "Number of Graduates Taking Exam" is the number of graduates who took the first available exam in the reported calendar year.



- student completed a program.
- "Passage Rate" is calculated by dividing the number of graduates who passed the exam by the number of graduates who took the reported licensing exam.
- "Number Who Passed First Available Exam" is the number of graduates who took and passed the first available licensing exam after completing the program.
- "Salary" is as reported by graduate or graduate's employer.
- "No Salary Information Reported" is the number of graduates for whom, after making reasonable attempts, the school was not able to obtain salary information.

#### **STUDENT'S RIGHT TO CANCEL**

#### STUDENT'S RIGHT TO CANCEL

Students have the right to cancel their enrollment without any penalty or obligations and receive a full refund of charges paid through attendance at the first class session, or the seventh day after enrollment, whichever is later. After the end of the cancellation period, you also have the right to stop school at any time; and you have the right to receive a pro rata refund if you have completed 60 per cent or less of the scheduled days in the current payment period in your program through the last day of attendance.

A student who wishes to withdraw from the Middlebury Institute for academic or personal reasons may petition to do so at any time before the end of any semester. The petition may be obtained from the Records Office. Any refund of tuition will be based on the date of withdrawal. If you are using federal student financial aid funds to pay any portion of your tuition, you are only entitled to a refund of moneys not paid from federal student financial aid program funds. Cancellation shall occur when the student gives a dated, written notice of cancellation to MIIS. The written notice of cancellation, if sent by mail, is effective when deposited in the mail, properly addressed with postage prepaid, and does not require any particular form, so long as it is signed and dated. The student should keep proof of delivery from the post office until any tuition refund is received. If you are using federal student financial aid funds to pay any portion of your tuition, you are only entitled to a refund of moneys not paid from federal student financial aid program funds.

For the purpose of determining a refund under this section, a student shall be deemed to have withdrawn from a program of instruction when any of the following occurs:

- The student notifies the institution of the student's withdrawal or as of the date of the student's withdrawal, whichever is later.
- The institution terminates the student's enrollment for failure to maintain satisfactory progress; failure to abide by the rules and regulations of the institution; absences in excess of maximum set forth by the institution; and/or failure to meet financial obligations to the School.

NOTICE: YOU MAY ASSERT AGAINST THE HOLDER OF THE PROMISSORY NOTE YOU SIGNED IN ORDER TO FINANCE THE COST OF THE EDUCATIONAL PROGRAM ALL OF THE CLAIMS AND DEFENSES THAT YOU COULD ASSERT AGAINST THIS INSTITUTION, UP TO THE AMOUNT YOU HAVE ALREADY PAID UNDER THE PROMISSORY NOTE.

# SCHOOL PERFORMANCE FACT SHEET CALENDAR YEARS 2021 & 2022

# Master of Arts, International Environmental Policy 4 semesters

#### On-Time Completion Rates (Graduation Rates)

Includes data for the two calendar years prior to reporting.

Calendar Year	Number of Students Who Began the Program	Students Available for Graduation	Number of On- Time Graduates	On-Time Completion Rate
2021	24	24	20	80%
2022	44	44	40	91%

Student's Initials:	Date:
Initial only after you have ha	ad sufficient time to read and understand the information.

#### Job Placement Rates (includes data for the two calendar years prior to reporting)

Calendar	Number of	Number of	Graduates	Graduates	Placement Rate %
Year	Students	Graduates	Available for	Employed in the	Employed in the
	Who		Employment	Field	Field
	Began				
	Program				
2021	24	24	24	0	0
2022	44	41	41	0	0

You may obtain from the institution a list of the employment positions determined to be in the field for which a student received education and training by contacting your academic advisor or a campus staff member.

# Gainfully Employed Categories (includes data for the two calendar years prior to reporting)

# Part-Time vs. Full-Time Employment

Calendar Year	Graduate Employed in the Field 20-29 Hours Per Week	Graduates Employed in the Field at Least 30 Hours Per Week	Total Graduates Employed in the Field
2021	0	0	0
2022	0	0	0

#### Single Position vs. Concurrent Aggregated Position

Calendar Year	Graduates Employed in the Field in a Single Position	Graduates Employed in the Field in Concurrent Aggregated Positions	Total Graduates Employed in the Field
2021	0	0	0
2022	0	0	0



#### Self-Employed / Freelance Position

Calendar Year	Graduates Employed who are Self-	Total Graduates
	Employed or Working Freelance	Employed in the Field
2021	0	0
2022	0	0

#### **Institutional Employment**

Calendar Year	Graduates Employed in the Field who are Employed by the Institution, an Employer Owned by the Institution, or an Employer who Shares Ownership with the Institution.	Total Graduates Employed in the Field
2021	0	0
2022	0	0

Student's Initials:	Date:	
Initial only after v	ou have had sufficie	ent time to read and understand the information.

# License Examination Passage Rates (includes data for the two calendar years prior to reporting)

Calendar Year	Number of Graduates in Calendar Year	Number of Graduates Taking Exam	Number Who Passed First Available Exam	Number Who Failed First Available Exam	Passage Rate
2021	0	0	0	0	N/A
2022	0	0	0	0	N/A

Licensure examination passage data is not available from the state agency administering the examination. We are unable to collect data from # graduates.

Student's Initials:	Date:	
Initial only after yo	ou have had sufficient time	to read and understand the information.

Student's Initials:

Middlebury Institute of International Studies at Monterey 460 Pierce Street Monterey, CA 93940 831-647-4000 | www.middlebury.edu/institute

# Salary and Wage Information (includes data for the two calendar years prior to reporting)

# Annual salary and wages reported for graduates employed in the field.

Date:

		•		_			
Calendar	Graduates	Graduates	\$20,001	\$35,001	\$40,001	\$45,001	No Salary
Year	Available for	Employed in	-	-	-	-	Information
	Employment	Field	\$25,000	\$40,000	\$45,000	\$50,000	Reported
2021	0	0	0	0	0	0	0
2022	0	0	0	0	0	0	0

A list of sources used to substantiate salary disclosures is available from the school by contacting your academic advisor or a campus staff member.

Initial only after you have had sufficient time to read and understand the information.
Cost of Educational Program
Total charges for the program for students completing on-time in 2021: \$85,268. Additional charges may be incurred if the program is not completed on-time.
Total charges for the program for students completing on-time in 2022: \$89,532. Additional charges may be incurred if the program is not completed on-time.
Student's Initials:Date: Initial only after you have had sufficient time to read and understand the information.



### **Federal Student Loan Debt**

Calendar Year(s)	Most recent three year cohort default rate, as reported by the United State Department of Educatio n.1	The percentage of enrolled students receiving federal student loans to pay for this program.	The average amount of federal student loan debt of graduates who took out federal student loans at this institution.	The percentage of graduates who took out federal student loans to pay for this program.
2021	0.1%	43%	\$62,530	51%
2022	0%	41%	\$62,764	60%

2022	0%	41%	\$62,764	60%
the percentage o	f this school's students w	ho were more than 270	days (9 months) behind	phort Default Rate (CDR). It shows on their federal student loans within the U.S. Department of Education.
his fact sheet is f elating to completi	r you have had sufficie iled with the Bureau for	Private Postsecondary es, starting salaries, or	Education. Regardless	on. of any information you may have rates, this fact sheet contains the
pe directed to the I	•	econdary Education at 2	535 Capitol Oaks Drive,	ily answered by the institution may Suite 400, Sacramento, CA 95833,
Student Name - P	rint			
Student Signature			Date	
20				
Jeff Dayton-	Johnson		11/19/2023	

School Official	Date	
		Page 7 of 9
		i aye i Ui 3



### **Definitions**

- "Number of Students Who Began the Program" means the number of students who began a program who were scheduled to complete the program within 100% of the published program length within the reporting calendar year and excludes all students who cancelled during the cancellation period.
- "Students Available for Graduation" is the number of students who began the program minus the number of students who have died, been incarcerated, or been called to active military duty.
- "Number of On-time Graduates" is the number of students who completed the program within 100% of the published program length within the reporting calendar year.
- "On-time Completion Rate" is the number of on-time graduates divided by the number of students available for graduation.
- "150% Graduates" is the number of students who completed the program within 150% of the program length (includes on-time graduates).
- "150% Completion Rate" is the number of students who completed the program in the reported calendar year within 150% of the published program length, including on-time graduates, divided by the number of students available for graduation.
- "Graduates Available for Employment" means the number of graduates minus the number of graduates unavailable for employment.
- "Graduates Unavailable for Employment" means the graduates who, after graduation, die, become incarcerated, are
  called to active military duty, are international students that leave the United States or do not have a visa allowing
  employment in the United States, or are continuing their education in an accredited or bureau-approved
  postsecondary institution.
- "Graduates Employed in the Field" means graduates who beginning within six months after a student completes the
  applicable educational program are gainfully employed, whose employment has been reported, and for whom the
  institution has documented verification of employment. For occupations for which the state requires passing an
  examination, the six months period begins after the announcement of the examination results for the first examination
  available after a student completes an applicable educational program.
- "Placement Rate Employed in the Field" is calculated by dividing the number of graduates gainfully employed in the field by the number of graduates available for employment.
- "Number of Graduates Taking Exam" is the number of graduates who took the first available exam in the reported calendar year.



- student completed a program.
- "Passage Rate" is calculated by dividing the number of graduates who passed the exam by the number of graduates who took the reported licensing exam.
- "Number Who Passed First Available Exam" is the number of graduates who took and passed the first available licensing exam after completing the program.
- "Salary" is as reported by graduate or graduate's employer.
- "No Salary Information Reported" is the number of graduates for whom, after making reasonable attempts, the school was not able to obtain salary information.

#### STUDENT'S RIGHT TO CANCEL

#### STUDENT'S RIGHT TO CANCEL

Students have the right to cancel their enrollment without any penalty or obligations and receive a full refund of charges paid through attendance at the first class session, or the seventh day after enrollment, whichever is later. After the end of the cancellation period, you also have the right to stop school at any time; and you have the right to receive a pro rata refund if you have completed 60 per cent or less of the scheduled days in the current payment period in your program through the last day of attendance.

A student who wishes to withdraw from the Middlebury Institute for academic or personal reasons may petition to do so at any time before the end of any semester. The petition may be obtained from the Records Office. Any refund of tuition will be based on the date of withdrawal. If you are using federal student financial aid funds to pay any portion of your tuition, you are only entitled to a refund of moneys not paid from federal student financial aid program funds. Cancellation shall occur when the student gives a dated, written notice of cancellation to MIIS. The written notice of cancellation, if sent by mail, is effective when deposited in the mail, properly addressed with postage prepaid, and does not require any particular form, so long as it is signed and dated. The student should keep proof of delivery from the post office until any tuition refund is received. If you are using federal student financial aid funds to pay any portion of your tuition, you are only entitled to a refund of moneys not paid from federal student financial aid program funds.

For the purpose of determining a refund under this section, a student shall be deemed to have withdrawn from a program of instruction when any of the following occurs:

- The student notifies the institution of the student's withdrawal or as of the date of the student's withdrawal, whichever is later.
- The institution terminates the student's enrollment for failure to maintain satisfactory progress; failure to abide
  by the rules and regulations of the institution; absences in excess of maximum set forth by the institution;
  and/or failure to meet financial obligations to the School.

NOTICE: YOU MAY ASSERT AGAINST THE HOLDER OF THE PROMISSORY NOTE YOU SIGNED IN ORDER TO FINANCE THE COST OF THE EDUCATIONAL PROGRAM ALL OF THE CLAIMS AND DEFENSES THAT YOU COULD ASSERT AGAINST THIS INSTITUTION, UP TO THE AMOUNT YOU HAVE ALREADY PAID UNDER THE PROMISSORY NOTE.

#### SCHOOL PERFORMANCE FACT SHEET CALENDAR YEARS 2021 & 2022

# Master of Arts, International Policy and Development 3 semesters

### **On-Time Completion Rates (Graduation Rates)**

Includes data for the two calendar years prior to reporting.

Calendar Year	Number of Students Who Began the Program	Students Available for Graduation	Number of On- Time Graduates	On-Time Completion Rate
2021	28	28	20	71%
2022	32	32	2	6%

Student's Initials:	Date:	
Initial only after v	ou have had sufficient time to	read and understand the information.

### Job Placement Rates (includes data for the two calendar years prior to reporting)

Calendar	Number of	Number of	Graduates	Graduates	Placement Rate %
Year	Students	Graduates	Available for	Employed in the	Employed in the
	Who		Employment	Field	Field
	Began				
	Program				
2021	28	28	28	0	0
2022	32	30	30	0	0

You may obtain from the institution a list of the employment positions determined to be in the field for which a student received education and training by contacting your academic advisor or a campus staff member.

### Gainfully Employed Categories (includes data for the two calendar years prior to reporting)

### Part-Time vs. Full-Time Employment

Calendar Year	Graduate Employed in the Field 20-29 Hours Per Week	Graduates Employed in the Field at Least 30 Hours Per Week	Total Graduates Employed in the Field
2021	0	0	0
2022	0	0	0

### Single Position vs. Concurrent Aggregated Position

Calendar Year	Graduates Employed in the Field in a Single Position	Graduates Employed in the Field in Concurrent Aggregated Positions	Total Graduates Employed in the Field
2021	0	0	0
2022	0	0	0

### **Self-Employed / Freelance Position**

Calendar Year	Graduates Employed who are Self-	Total Graduates	
	Employed or Working Freelance	Employed in the Field	
2021	0	0	
2022	0	0	

### **Institutional Employment**

Calendar Year	Graduates Employed in the Field who are Employed by the Institution, an Employer Owned by the Institution, or an Employer who Shares Ownership with the Institution.	Total Graduates Employed in the Field
2021	0	0
2022	0	0

Student's Initials:	Date:		
Initial only after you l	nave had sufficient t	time to read and understand the information	on.

### License Examination Passage Rates (includes data for the two calendar years prior to reporting)

Calendar Year	Number of Graduates in Calendar Year	Number of Graduates Taking Exam	Number Who Passed First Available Exam	Number Who Failed First Available Exam	Passage Rate
2021	0	0	0	0	N/A
2022	0	0	0	0	N/A

Licensure examination passage data is not available from the state agency administering the examination. We are unable to collect data from # graduates.

Student's Initials:	Date:	
Initial only after yo	ou have had sufficient time	to read and understand the information.

Student's Initials:

Middlebury Institute of International Studies at Monterey 460 Pierce Street Monterey, CA 93940 831-647-4000 | www.middlebury.edu/institute

### Salary and Wage Information (includes data for the two calendar years prior to reporting)

Annual salary and wages reported for graduates employed in the field.

Date:

Calendar Year	Graduates Available for Employment	Graduates Employed in Field	\$20,001 - \$25,000	•	•		No Salary Information Reported
2021	0	0	0	0	0	0	0
2022	0	0	0	0	0	0	0

A list of sources used to substantiate salary disclosures is available from the school by contacting your academic advisor or a campus staff member.


Initial only after you have had sufficient time to read and understand the information.				
Cost of Educational Program				
Total charges for the program for students completing on-time in 2021: \$85,268. Additional charges may be incurred if the program is not completed on-time.				
Total charges for the program for students completing on-time in 2022: \$60,766. Additional charges may be incurred if the program is not completed on-time.				
Student's Initials:Date: Initial only after you have had sufficient time to read and understand the information.				



### **Federal Student Loan Debt**

Calendar Year(s)	Most recent three year cohort default rate, as reported by the United State Department of Educatio n.1	The percentage of enrolled students receiving federal student loans to pay for this program.	The average amount of federal student loan debt of graduates who took out federal student loans at this institution.	The percentage of graduates who took out federal student loans to pay for this program.
2020	0.1%	43%	\$62,530	51%
2021	0%	41%	\$70,386	64%

Student Name - Print  Student Signature	Date
Student Name - Print	
	hat have not been satisfactorily answered by the institution may at 2535 Capitol Oaks Drive, Suite 400, Sacramento, CA 95833 or by fax (916) 263-1897.
information as calculated pursuant to state law.	
relating to completion rates, placement rates, starting salarie	ndary Education. Regardless of any information you may have es, or license exam passage rates, this fact sheet contains the
Student's Initials:Date: Initial only after you have had sufficient time to read an	d understand the information.
three years of when the first payment was due. This is the m	ost recent CDR reported by the U.S. Department of Education.



### **Definitions**

- "Number of Students Who Began the Program" means the number of students who began a program who were scheduled to complete the program within 100% of the published program length within the reporting calendar year and excludes all students who cancelled during the cancellation period.
- "Students Available for Graduation" is the number of students who began the program minus the number of students who have died, been incarcerated, or been called to active military duty.
- "Number of On-time Graduates" is the number of students who completed the program within 100% of the published program length within the reporting calendar year.
- "On-time Completion Rate" is the number of on-time graduates divided by the number of students available for graduation.
- "150% Graduates" is the number of students who completed the program within 150% of the program length (includes on-time graduates).
- "150% Completion Rate" is the number of students who completed the program in the reported calendar year within 150% of the published program length, including on-time graduates, divided by the number of students available for graduation.
- "Graduates Available for Employment" means the number of graduates minus the number of graduates unavailable for employment.
- "Graduates Unavailable for Employment" means the graduates who, after graduation, die, become incarcerated, are
  called to active military duty, are international students that leave the United States or do not have a visa allowing
  employment in the United States, or are continuing their education in an accredited or bureau-approved
  postsecondary institution.
- "Graduates Employed in the Field" means graduates who beginning within six months after a student completes the
  applicable educational program are gainfully employed, whose employment has been reported, and for whom the
  institution has documented verification of employment. For occupations for which the state requires passing an
  examination, the six months period begins after the announcement of the examination results for the first examination
  available after a student completes an applicable educational program.
- "Placement Rate Employed in the Field" is calculated by dividing the number of graduates gainfully employed in the field by the number of graduates available for employment.
- "Number of Graduates Taking Exam" is the number of graduates who took the first available exam in the reported calendar year.



- student completed a program.
- "Passage Rate" is calculated by dividing the number of graduates who passed the exam by the number of graduates who took the reported licensing exam.
- "Number Who Passed First Available Exam" is the number of graduates who took and passed the first available licensing exam after completing the program.
- "Salary" is as reported by graduate or graduate's employer.
- "No Salary Information Reported" is the number of graduates for whom, after making reasonable attempts, the school was not able to obtain salary information.

#### STUDENT'S RIGHT TO CANCEL

#### STUDENT'S RIGHT TO CANCEL

Students have the right to cancel their enrollment without any penalty or obligations and receive a full refund of charges paid through attendance at the first class session, or the seventh day after enrollment, whichever is later. After the end of the cancellation period, you also have the right to stop school at any time; and you have the right to receive a pro rata refund if you have completed 60 per cent or less of the scheduled days in the current payment period in your program through the last day of attendance.

A student who wishes to withdraw from the Middlebury Institute for academic or personal reasons may petition to do so at any time before the end of any semester. The petition may be obtained from the Records Office. Any refund of tuition will be based on the date of withdrawal. If you are using federal student financial aid funds to pay any portion of your tuition, you are only entitled to a refund of moneys not paid from federal student financial aid program funds. Cancellation shall occur when the student gives a dated, written notice of cancellation to MIIS. The written notice of cancellation, if sent by mail, is effective when deposited in the mail, properly addressed with postage prepaid, and does not require any particular form, so long as it is signed and dated. The student should keep proof of delivery from the post office until any tuition refund is received. If you are using federal student financial aid funds to pay any portion of your tuition, you are only entitled to a refund of moneys not paid from federal student financial aid program funds.

For the purpose of determining a refund under this section, a student shall be deemed to have withdrawn from a program of instruction when any of the following occurs:

- The student notifies the institution of the student's withdrawal or as of the date of the student's withdrawal, whichever is later.
- The institution terminates the student's enrollment for failure to maintain satisfactory progress; failure to abide by the rules and regulations of the institution; absences in excess of maximum set forth by the institution; and/or failure to meet financial obligations to the School.

NOTICE: YOU MAY ASSERT AGAINST THE HOLDER OF THE PROMISSORY NOTE YOU SIGNED IN ORDER TO FINANCE THE COST OF THE EDUCATIONAL PROGRAM ALL OF THE CLAIMS AND DEFENSES THAT YOU COULD ASSERT AGAINST THIS INSTITUTION, UP TO THE AMOUNT YOU HAVE ALREADY PAID UNDER THE PROMISSORY NOTE.

## SCHOOL PERFORMANCE FACT SHEET CALENDAR YEARS 2021 & 2022

Master of Arts, International Trade and Economic Diplomacy 3 semesters

### **On-Time Completion Rates (Graduation Rates)**

Includes data for the two calendar years prior to reporting.

Calendar Year	Number of Students Who Began the Program	Students Available for Graduation	Number of On- Time Graduates	On-Time Completion Rate
2021	13	13	11	85%
2022	5	5	5	100%

Student's Initials:	Date:	
Initial only after ye	ou have had sufficie	ent time to read and understand the information.

### Job Placement Rates (includes data for the two calendar years prior to reporting)

Calendar Year	Number of Students Who Began Program	Number of Graduates	Graduates Available for Employment	Graduates Employed in the Field	Placement Rate % Employed in the Field
2021	13	13	13	0	0
2022	5	5	5	0	0

You may obtain from the institution a list of the employment positions determined to be in the field for which a student received education and training by contacting your academic advisor or a campus staff member.

### Gainfully Employed Categories (includes data for the two calendar years prior to reporting)

### Part-Time vs. Full-Time Employment

Calendar Year	Graduate Employed in the Field 20-29 Hours Per Week	Graduates Employed in the Field at Least 30 Hours Per Week	Total Graduates Employed in the Field
2021	0	0	0
2022	0	0	0

### Single Position vs. Concurrent Aggregated Position

Calendar Year	Graduates Employed in the Field in a Single Position	Graduates Employed in the Field in Concurrent Aggregated Positions	Total Graduates Employed in the Field
2021	0	0	0
2022	0	0	0

### Self-Employed / Freelance Position

Calendar Year	Graduates Employed who are Self-	Total Graduates	
	Employed or Working Freelance	Employed in the Field	
2021	0	0	
2022	0	0	

### **Institutional Employment**

Calendar Year	Graduates Employed in the Field who are Employed by the Institution, an Employer Owned by the Institution, or an Employer who Shares Ownership with the Institution.	Total Graduates Employed in the Field
2021	0	0
2022	0	0

Student's Initials:	Date: _		
Initial only after y	ou have had suffi	icient time to read and understand the informati	ion.

### License Examination Passage Rates (includes data for the two calendar years prior to reporting)

Calendar Year	Number of Graduates in Calendar Year	Number of Graduates Taking Exam	Number Who Passed First Available Exam	Number Who Failed First Available Exam	Passage Rate
2021	0	0	0	0	N/A
2022	0	0	0	0	N/A

	Licensure examination passage data is	s not available from	the state agency a	administering the	examination. \	We are
ı	unable to collect data from # graduates	<b>S</b> .				

Student's Initials:	Date:	
Initial only after you	ı have had sufficient ti	time to read and understand the information

Student's Initials:

Middlebury Institute of International Studies at Monterey 460 Pierce Street Monterey, CA 93940 831-647-4000 | www.middlebury.edu/institute

### Salary and Wage Information (includes data for the two calendar years prior to reporting)

Annual salary and wages reported for graduates employed in the field.

Date:

	, , ,	U					
Calendar	Graduates	Graduates	\$20,001	\$35,001	\$40,001	\$45,001	No Salary
Year	Available for	Employed in	-	-	-	-	Information
	Employment	Field	\$25,000	\$40,000	\$45,000	\$50,000	Reported
2021	0	0	0	0	0	0	0
2022	0	0	0	0	0	0	0

A list of sources used to substantiate salary disclosures is available from the school by contacting your academic advisor or a campus staff member.

Initial only after you have had sufficient time to read and understand the information.						
Cost of Educational Program						
Total charges for the program for students completing on-time in 2021: \$63,951. Additional charges may be incurred if the program is not completed on-time.						
Total charges for the program for students completing on-time in 2022: \$60,766. Additional charges may be incurred if the program is not completed on-time.						
Student's Initials:Date: Initial only after you have had sufficient time to read and understand the information.						



### **Federal Student Loan Debt**

Calendar Year(s)	Most recent three year cohort default rate, as reported by the United State Department of Educatio n.1	The percentage of enrolled students in receiving federal student loans to pay for this program.	The average amount of federal student loan debt of graduates who took out federal student loans at this institution.	The percentage of graduates who took out federal student loans to pay for this program.
2021	0.1%	43%	\$62,350	51%
2022	0%	41%	\$64,740	46%

the percentage of this school's students who were more than 2	tudent loans is called the Cohort Default Rate (CDR). It shows 270 days (9 months) behind on their federal student loans within ost recent CDR reported by the U.S. Department of Education.
Student's Initials:Date: Initial only after you have had sufficient time to read and	I understand the information.
	dary Education. Regardless of any information you may have s, or license exam passage rates, this fact sheet contains the
	at have not been satisfactorily answered by the institution may at 2535 Capitol Oaks Drive, Suite 400, Sacramento, CA 95833, or by fax (916) 263-1897.
Student Name - Print	
Student Signature	Date
20	
Jeff Dayton-Johnson	11/19/2023
School Official	Date



#### **Definitions**

- "Number of Students Who Began the Program" means the number of students who began a program who were scheduled to complete the program within 100% of the published program length within the reporting calendar year and excludes all students who cancelled during the cancellation period.
- "Students Available for Graduation" is the number of students who began the program minus the number of students who have died, been incarcerated, or been called to active military duty.
- "Number of On-time Graduates" is the number of students who completed the program within 100% of the published program length within the reporting calendar year.
- "On-time Completion Rate" is the number of on-time graduates divided by the number of students available for graduation.
- "150% Graduates" is the number of students who completed the program within 150% of the program length (includes on-time graduates).
- "150% Completion Rate" is the number of students who completed the program in the reported calendar year within 150% of the published program length, including on-time graduates, divided by the number of students available for graduation.
- "Graduates Available for Employment" means the number of graduates minus the number of graduates unavailable for employment.
- "Graduates Unavailable for Employment" means the graduates who, after graduation, die, become incarcerated, are
  called to active military duty, are international students that leave the United States or do not have a visa allowing
  employment in the United States, or are continuing their education in an accredited or bureau-approved
  postsecondary institution.
- "Graduates Employed in the Field" means graduates who beginning within six months after a student completes the
  applicable educational program are gainfully employed, whose employment has been reported, and for whom the
  institution has documented verification of employment. For occupations for which the state requires passing an
  examination, the six months period begins after the announcement of the examination results for the first examination
  available after a student completes an applicable educational program.
- "Placement Rate Employed in the Field" is calculated by dividing the number of graduates gainfully employed in the field by the number of graduates available for employment.
- "Number of Graduates Taking Exam" is the number of graduates who took the first available exam in the reported calendar year.



- student completed a program.
- "Passage Rate" is calculated by dividing the number of graduates who passed the exam by the number of graduates who took the reported licensing exam.
- "Number Who Passed First Available Exam" is the number of graduates who took and passed the first available licensing exam after completing the program.
- "Salary" is as reported by graduate or graduate's employer.
- "No Salary Information Reported" is the number of graduates for whom, after making reasonable attempts, the school was not able to obtain salary information.

#### STUDENT'S RIGHT TO CANCEL

#### STUDENT'S RIGHT TO CANCEL

Students have the right to cancel their enrollment without any penalty or obligations and receive a full refund of charges paid through attendance at the first class session, or the seventh day after enrollment, whichever is later. After the end of the cancellation period, you also have the right to stop school at any time; and you have the right to receive a pro rata refund if you have completed 60 per cent or less of the scheduled days in the current payment period in your program through the last day of attendance.

A student who wishes to withdraw from the Middlebury Institute for academic or personal reasons may petition to do so at any time before the end of any semester. The petition may be obtained from the Records Office. Any refund of tuition will be based on the date of withdrawal. If you are using federal student financial aid funds to pay any portion of your tuition, you are only entitled to a refund of moneys not paid from federal student financial aid program funds. Cancellation shall occur when the student gives a dated, written notice of cancellation to MIIS. The written notice of cancellation, if sent by mail, is effective when deposited in the mail, properly addressed with postage prepaid, and does not require any particular form, so long as it is signed and dated. The student should keep proof of delivery from the post office until any tuition refund is received. If you are using federal student financial aid funds to pay any portion of your tuition, you are only entitled to a refund of moneys not paid from federal student financial aid program funds.

For the purpose of determining a refund under this section, a student shall be deemed to have withdrawn from a program of instruction when any of the following occurs:

- The student notifies the institution of the student's withdrawal or as of the date of the student's withdrawal, whichever is later.
- The institution terminates the student's enrollment for failure to maintain satisfactory progress; failure to abide
  by the rules and regulations of the institution; absences in excess of maximum set forth by the institution;
  and/or failure to meet financial obligations to the School.

NOTICE: YOU MAY ASSERT AGAINST THE HOLDER OF THE PROMISSORY NOTE YOU SIGNED IN ORDER TO FINANCE THE COST OF THE EDUCATIONAL PROGRAM ALL OF THE CLAIMS AND DEFENSES THAT YOU COULD ASSERT AGAINST THIS INSTITUTION, UP TO THE AMOUNT YOU HAVE ALREADY PAID UNDER THE PROMISSORY NOTE.

## SCHOOL PERFORMANCE FACT SHEET CALENDAR YEARS 2020 & 2021

Master of Public Administration- 3 semesters

#### **On-Time Completion Rates (Graduation Rates)**

Includes data for the two calendar years prior to reporting.

Calendar Year	Number of Students Who Began the Program	Students Available for Graduation	Number of On- Time Graduates	On-Time Completion Rate
2021	26	26	20	77%
2022	16	16	2	13%

Student's Initials	:Date:	
Initial only after y	ou have had suff	icient time to read and understand the information.

### Job Placement Rates (includes data for the two calendar years prior to reporting)

Calendar	Number of	Number of	Graduates	Graduates	Placement Rate %
Year	Students	Graduates	Available for	Employed in the	Employed in the
	Who		Employment	Field	Field
	Began				
	Program				
2021	26	26	26	0	0
2022	16	15	15	0	0

You may obtain from the institution a list of the employment positions determined to be in the field for which a student received education and training by contacting your academic advisor or a campus staff member.



### Gainfully Employed Categories (includes data for the two calendar years prior to reporting)

### Part-Time vs. Full-Time Employment

	Calendar Year	Graduate Employed in the Field 20-29 Hours Per Week	Graduates Employed in the Field at Least 30 Hours Per Week	Total Graduates Employed in the Field
Ī	2021	0	0	0
Ī	2022	0	0	0

### **Single Position vs. Concurrent Aggregated Position**

Calendar Year	Graduates Employed in the Field in a Single Position	Graduates Employed in the Field in Concurrent Aggregated Positions	Total Graduates Employed in the Field
2021	0	0	0
2022	0	0	0



### **Self-Employed / Freelance Position**

Calendar Year	Graduates Employed who are Self-	Total Graduates	
	Employed or Working Freelance	Employed in the Field	
2021	0	0	
2022	0	0	

### **Institutional Employment**

Calendar Year	Graduates Employed in the Field who are Employed by the Institution, an Employer Owned by the Institution, or an Employer who Shares Ownership with the Institution.	Total Graduates Employed in the Field
2021	0	0
2022	0	0

Student's Initials:	_Date:
Initial only after you have	nad sufficient time to read and understand the information.

### License Examination Passage Rates (includes data for the two calendar years prior to reporting)

Calendar Year	Number of Graduates in Calendar Year	Number of Graduates Taking Exam	Number Who Passed First Available Exam	Number Who Failed First Available Exam	Passage Rate
2021	0	0	0	0	N/A
2022	0	0	0	0	N/A

	Licensure examination passage data is	s not available from	the state agency a	administering the	examination. \	We are
ı	unable to collect data from # graduates	<b>S</b> .				

Student's Initials:	Date:	
Initial only after yo	ou have had sufficient tim	ne to read and understand the information.

### Salary and Wage Information (includes data for the two calendar years prior to reporting)

Annual salary and wages reported for graduates employed in the field.

Calendar Year	Graduates Available for Employment	Graduates Employed in Field	\$20,001 - \$25,000	•	•		No Salary Information Reported
2021	0	0	0	0	0	0	0
2022	0	0	0	0	0	0	0

A list of sources used to substantiate salary disclosures is available from the school by contacting your academic advisor or a campus staff member.

Student's Initials:	Date:	
Initial only after you have	had sufficient time to read and	understand the information.
	Cost of Educa	ational Program
Total charges for the program program is not completed of	, ,	ne in 2021: \$85,268. Additional charges may be incurred if the
Total charges for the program is not completed of	, ,	ne in 2022: \$60,766. Additional charges may be incurred if the
Student's Initials:	Date:	
Initial only after you have	had sufficient time to read and	understand the information.



### **Federal Student Loan Debt**

Calendar Year(s)	Most recent three year cohort default rate, as reported by the United State Department of Educatio n.1	The percentage of enrolled students receiving federal student loans to pay for this program.	The average amount of federal student loan debt of graduates who took out federal student loans at this institution.	The percentage of graduates who took out federal student loans to pay for this program.
2021	0.1%	43%	\$62,350	51%
2022	0%	41%	\$63,842	82%

the percentage of this school's students who were more than	student loans is called the Conort Default Rate (CDR). It shows 270 days (9 months) behind on their federal student loans within ost recent CDR reported by the U.S. Department of Education.
Student's Initials:Date: Initial only after you have had sufficient time to read and	, ,
	dary Education. Regardless of any information you may have s, or license exam passage rates, this fact sheet contains the
Any questions a student may have regarding this fact sheet the be directed to the Bureau for Private Postsecondary Education www.bppe.ca.gov, toll-free telephone number (888) 370-7589	at 2535 Capitol Oaks Drive, Suite 400, Sacramento, CA 95833
Student Name - Print	
Student Signature	Date
Jeff Dayton-Johnson	11/19/2023
School Official	Date
	D C - f (



#### **Definitions**

- "Number of Students Who Began the Program" means the number of students who began a program who were scheduled to complete the program within 100% of the published program length within the reporting calendar year and excludes all students who cancelled during the cancellation period.
- "Students Available for Graduation" is the number of students who began the program minus the number of students who have died, been incarcerated, or been called to active military duty.
- "Number of On-time Graduates" is the number of students who completed the program within 100% of the published program length within the reporting calendar year.
- "On-time Completion Rate" is the number of on-time graduates divided by the number of students available for graduation.
- "150% Graduates" is the number of students who completed the program within 150% of the program length (includes on-time graduates).
- "150% Completion Rate" is the number of students who completed the program in the reported calendar year within 150% of the published program length, including on-time graduates, divided by the number of students available for graduation.
- "Graduates Available for Employment" means the number of graduates minus the number of graduates unavailable for employment.
- "Graduates Unavailable for Employment" means the graduates who, after graduation, die, become incarcerated, are
  called to active military duty, are international students that leave the United States or do not have a visa allowing
  employment in the United States, or are continuing their education in an accredited or bureau-approved
  postsecondary institution.
- "Graduates Employed in the Field" means graduates who beginning within six months after a student completes the
  applicable educational program are gainfully employed, whose employment has been reported, and for whom the
  institution has documented verification of employment. For occupations for which the state requires passing an
  examination, the six months period begins after the announcement of the examination results for the first examination
  available after a student completes an applicable educational program.
- "Placement Rate Employed in the Field" is calculated by dividing the number of graduates gainfully employed in the field by the number of graduates available for employment.
- "Number of Graduates Taking Exam" is the number of graduates who took the first available exam in the reported calendar year.



- student completed a program.
- "Passage Rate" is calculated by dividing the number of graduates who passed the exam by the number of graduates who took the reported licensing exam.
- "Number Who Passed First Available Exam" is the number of graduates who took and passed the first available licensing exam after completing the program.
- "Salary" is as reported by graduate or graduate's employer.
- "No Salary Information Reported" is the number of graduates for whom, after making reasonable attempts, the school was not able to obtain salary information.

#### STUDENT'S RIGHT TO CANCEL

#### STUDENT'S RIGHT TO CANCEL

Students have the right to cancel their enrollment without any penalty or obligations and receive a full refund of charges paid through attendance at the first class session, or the seventh day after enrollment, whichever is later. After the end of the cancellation period, you also have the right to stop school at any time; and you have the right to receive a pro rata refund if you have completed 60 per cent or less of the scheduled days in the current payment period in your program through the last day of attendance.

A student who wishes to withdraw from the Middlebury Institute for academic or personal reasons may petition to do so at any time before the end of any semester. The petition may be obtained from the Records Office. Any refund of tuition will be based on the date of withdrawal. If you are using federal student financial aid funds to pay any portion of your tuition, you are only entitled to a refund of moneys not paid from federal student financial aid program funds. Cancellation shall occur when the student gives a dated, written notice of cancellation to MIIS. The written notice of cancellation, if sent by mail, is effective when deposited in the mail, properly addressed with postage prepaid, and does not require any particular form, so long as it is signed and dated. The student should keep proof of delivery from the post office until any tuition refund is received. If you are using federal student financial aid funds to pay any portion of your tuition, you are only entitled to a refund of moneys not paid from federal student financial aid program funds.

For the purpose of determining a refund under this section, a student shall be deemed to have withdrawn from a program of instruction when any of the following occurs:

- The student notifies the institution of the student's withdrawal or as of the date of the student's withdrawal, whichever is later.
- The institution terminates the student's enrollment for failure to maintain satisfactory progress; failure to abide
  by the rules and regulations of the institution; absences in excess of maximum set forth by the institution;
  and/or failure to meet financial obligations to the School.

NOTICE: YOU MAY ASSERT AGAINST THE HOLDER OF THE PROMISSORY NOTE YOU SIGNED IN ORDER TO FINANCE THE COST OF THE EDUCATIONAL PROGRAM ALL OF THE CLAIMS AND DEFENSES THAT YOU COULD ASSERT AGAINST THIS INSTITUTION, UP TO THE AMOUNT YOU HAVE ALREADY PAID UNDER THE PROMISSORY NOTE.

#### SCHOOL PERFORMANCE FACT SHEET CALENDAR YEARS 2021 & 2022

# Master of Arts, Nonproliferation and Terrorism Studies 4 semesters

#### On-Time Completion Rates (Graduation Rates)

Includes data for the two calendar years prior to reporting.

Calendar Year	Number of Students Who Began the Program	Students Available for Graduation	Number of On- Time Graduates	On-Time Completion Rate
2021	51	51	40	78%
2022	41	41	36	88%

Student's Initials:	Date:		
Initial only after v	ou have had suffic	ent time to read and understand the info	ormation.

### Job Placement Rates (includes data for the two calendar years prior to reporting)

Calendar Year	Number of Students Who Began Program	Number of Graduates	Graduates Available for Employment	Graduates Employed in the Field	Placement Rate % Employed in the Field
2021	51	51	51	0	0
2022	41	38	38	0	0

You may obtain from the institution a list of the employment positions determined to be in the field for which a student received education and training by contacting your academic advisor or a campus staff member.

### Gainfully Employed Categories (includes data for the two calendar years prior to reporting)

### Part-Time vs. Full-Time Employment

Calendar Year	Graduate Employed in the Field 20-29 Hours Per Week	Graduates Employed in the Field at Least 30 Hours Per Week	Total Graduates Employed in the Field
2021	0	0	0
2022	0	0	0

### Single Position vs. Concurrent Aggregated Position

Calendar Year	Graduates Employed in the Field in a Single Position	Graduates Employed in the Field in Concurrent Aggregated Positions	Total Graduates Employed in the Field
2021	0	0	0
2022	0	0	0

### **Self-Employed / Freelance Position**

Calendar Year	Graduates Employed who are Self-	Total Graduates	
	Employed or Working Freelance	Employed in the Field	
2021	0	0	
2022	0	0	

### **Institutional Employment**

Calendar Year	Graduates Employed in the Field who are Employed by the Institution, an Employer Owned by the Institution, or an Employer who Shares Ownership with the Institution.	Total Graduates Employed in the Field
2021	0	0
2022	0	0

Student's Initials:	Date:		
Initial only after you l	nave had sufficient t	time to read and understand the information	on.

### License Examination Passage Rates (includes data for the two calendar years prior to reporting)

Calendar Year	Number of Graduates in Calendar Year	Number of Graduates Taking Exam	Number Who Passed First Available Exam	Number Who Failed First Available Exam	Passage Rate
2021	0	0	0	0	N/A
2022	0	0	0	0	N/A

Licensure examination passage data is not available from the state agency administering the examination. We are unable to collect data from # graduates.

Student's Initials:	Date:	
Initial only after yo	ou have had sufficient time	to read and understand the information.

Student's Initials:

Middlebury Institute of International Studies at Monterey 460 Pierce Street Monterey, CA 93940 831-647-4000 | www.middlebury.edu/institute

### Salary and Wage Information (includes data for the two calendar years prior to reporting)

Annual salary and wages reported for graduates employed in the field.

Date:

	, , ,	U					
Calendar	Graduates	Graduates	\$20,001	\$35,001	\$40,001	\$45,001	No Salary
Year	Available for	Employed in	-	-	-	-	Information
	Employment	Field	\$25,000	\$40,000	\$45,000	\$50,000	Reported
2021	0	0	0	0	0	0	0
2022	0	0	0	0	0	0	0

A list of sources used to substantiate salary disclosures is available from the school by contacting your academic advisor or a campus staff member.

Initial only after you have had sufficient time to read and understand the information.						
Cost of Educational Program						
Total charges for the program for students completing on-time in 2021: \$85,268. Additional charges may be incurred if the program is not completed on-time.						
Total charges for the program for students completing on-time in 2022: \$89,532. Additional charges may be incurred if the program is not completed on-time.						
Student's Initials:Date: Initial only after you have had sufficient time to read and understand the information.						



### Federal Student Loan Debt

Calendar Year(s)	Most recent three year cohort default rate, as reported by the United State Department of Educatio n.1	The percentage of enrolled students receiving federal student loans to pay for this program.	The average amount of federal student loan debt of graduates who took out federal student loans at this institution.	The percentage of graduates who took out federal student loans to pay for this program.
2021	0.1%	43%	\$62,530	51%
2022	0%	41%	\$64,452	66%

the percentage of this school	's students who were more tha	an 270 days (9 months) behind	Cohort Default Rate (CDR). It shows on their federal student loans within the U.S. Department of Education.
Student's Initials: Initial only after you have	Date:had sufficient time to read a	- and understand the informat	ion.
	lacement rates, starting sala	•	s of any information you may have rates, this fact sheet contains the
• •	rivate Postsecondary Educati	on at 2535 Capitol Oaks Drive	rily answered by the institution may , Suite 400, Sacramento, CA 95833
Student Name - Print			
Student Signature		Date	
20			
Jeff Dayton-Johnson		11/19/	2023
	School Official	Date	
			Page 6 of 9



### **Definitions**

- "Number of Students Who Began the Program" means the number of students who began a program who were scheduled to complete the program within 100% of the published program length within the reporting calendar year and excludes all students who cancelled during the cancellation period.
- "Students Available for Graduation" is the number of students who began the program minus the number of students who have died, been incarcerated, or been called to active military duty.
- "Number of On-time Graduates" is the number of students who completed the program within 100% of the published program length within the reporting calendar year.
- "On-time Completion Rate" is the number of on-time graduates divided by the number of students available for graduation.
- "150% Graduates" is the number of students who completed the program within 150% of the program length (includes on-time graduates).
- "150% Completion Rate" is the number of students who completed the program in the reported calendar year within 150% of the published program length, including on-time graduates, divided by the number of students available for graduation.
- "Graduates Available for Employment" means the number of graduates minus the number of graduates unavailable for employment.
- "Graduates Unavailable for Employment" means the graduates who, after graduation, die, become incarcerated, are
  called to active military duty, are international students that leave the United States or do not have a visa allowing
  employment in the United States, or are continuing their education in an accredited or bureau-approved
  postsecondary institution.
- "Graduates Employed in the Field" means graduates who beginning within six months after a student completes the
  applicable educational program are gainfully employed, whose employment has been reported, and for whom the
  institution has documented verification of employment. For occupations for which the state requires passing an
  examination, the six months period begins after the announcement of the examination results for the first examination
  available after a student completes an applicable educational program.
- "Placement Rate Employed in the Field" is calculated by dividing the number of graduates gainfully employed in the field by the number of graduates available for employment.
- "Number of Graduates Taking Exam" is the number of graduates who took the first available exam in the reported calendar year.



- student completed a program.
- "Passage Rate" is calculated by dividing the number of graduates who passed the exam by the number of graduates who took the reported licensing exam.
- "Number Who Passed First Available Exam" is the number of graduates who took and passed the first available licensing exam after completing the program.
- "Salary" is as reported by graduate or graduate's employer.
- "No Salary Information Reported" is the number of graduates for whom, after making reasonable attempts, the school was not able to obtain salary information.

### STUDENT'S RIGHT TO CANCEL

#### STUDENT'S RIGHT TO CANCEL

Students have the right to cancel their enrollment without any penalty or obligations and receive a full refund of charges paid through attendance at the first class session, or the seventh day after enrollment, whichever is later. After the end of the cancellation period, you also have the right to stop school at any time; and you have the right to receive a pro rata refund if you have completed 60 per cent or less of the scheduled days in the current payment period in your program through the last day of attendance.

A student who wishes to withdraw from the Middlebury Institute for academic or personal reasons may petition to do so at any time before the end of any semester. The petition may be obtained from the Records Office. Any refund of tuition will be based on the date of withdrawal. If you are using federal student financial aid funds to pay any portion of your tuition, you are only entitled to a refund of moneys not paid from federal student financial aid program funds. Cancellation shall occur when the student gives a dated, written notice of cancellation to MIIS. The written notice of cancellation, if sent by mail, is effective when deposited in the mail, properly addressed with postage prepaid, and does not require any particular form, so long as it is signed and dated. The student should keep proof of delivery from the post office until any tuition refund is received. If you are using federal student financial aid funds to pay any portion of your tuition, you are only entitled to a refund of moneys not paid from federal student financial aid program funds.

For the purpose of determining a refund under this section, a student shall be deemed to have withdrawn from a program of instruction when any of the following occurs:

- The student notifies the institution of the student's withdrawal or as of the date of the student's withdrawal, whichever is later.
- The institution terminates the student's enrollment for failure to maintain satisfactory progress; failure to abide by the rules and regulations of the institution; absences in excess of maximum set forth by the institution; and/or failure to meet financial obligations to the School.

NOTICE: YOU MAY ASSERT AGAINST THE HOLDER OF THE PROMISSORY NOTE YOU SIGNED IN ORDER TO FINANCE THE COST OF THE EDUCATIONAL PROGRAM ALL OF THE CLAIMS AND DEFENSES THAT YOU COULD ASSERT AGAINST THIS INSTITUTION, UP TO THE AMOUNT YOU HAVE ALREADY PAID UNDER THE PROMISSORY NOTE.

# SCHOOL PERFORMANCE FACT SHEET CALENDAR YEARS 2021 & 2022

Master of Arts, Teaching English to Speakers of Other Languages
3 semesters

### **On-Time Completion Rates (Graduation Rates)**

Includes data for the two calendar years prior to reporting.

Calendar Year	Number of Students Who Began the Program	Students Available for Graduation	Number of On- Time Graduates	On-Time Completion Rate
2021	18	18	Q	44%
2022	16	16	6	38%

Student's Initials:	_Date:
Initial only after you have h	ad sufficient time to read and understand the information.

### Job Placement Rates (includes data for the two calendar years prior to reporting)

Calendar	Number of	Number of	Graduates	Graduates	Placement Rate %
Year	Students	Graduates	Available for	Employed in the	Employed in the
	Who		Employment	Field	Field
	Began				
	Program				
2021	18	18	18	0	0
2022	16	14	14	0	0

You may obtain from the institution a list of the employment positions determined to be in the field for which a student received education and training by contacting your academic advisor or a campus staff member.

# Gainfully Employed Categories (includes data for the two calendar years prior to reporting)

# Part-Time vs. Full-Time Employment

Calendar Year	Graduate Employed in the Field 20-29 Hours Per Week	Graduates Employed in the Field at Least 30 Hours Per Week	Total Graduates Employed in the Field
2021	0	0	0
2022	0	0	0

### Single Position vs. Concurrent Aggregated Position

Calendar Year	Graduates Employed in the Field in a Single Position	Graduates Employed in the Field in Concurrent Aggregated Positions	Total Graduates Employed in the Field
2021	0	0	0
2022	0	0	0



### Self-Employed / Freelance Position

Calendar Year	Graduates Employed who are Self-	Total Graduates
	Employed or Working Freelance	Employed in the Field
2021	0	0
2022	0	0

### **Institutional Employment**

Calendar Year	Graduates Employed in the Field who are Employed by the Institution, an Employer Owned by the Institution, or an Employer who Shares Ownership with the Institution.	Total Graduates Employed in the Field
2021	0	0
2022	0	0

Student's Initials	:Date:	
Initial only after y	ou have had suff	ficient time to read and understand the information.

# License Examination Passage Rates (includes data for the two calendar years prior to reporting)

Calendar Year	Number of Graduates in Calendar Year	Number of Graduates Taking Exam	Number Who Passed First Available Exam	Number Who Failed First Available Exam	Passage Rate
2021	0	0	0	0	N/A
2022	0	0	0	0	N/A

Licensure examination passage data is not available from the state agency administering the examination. We are unable to collect data from # graduates.

Student's Initials:	Date:	
Initial only after y	ou have had sufficie	t time to read and understand the information.

Student's Initials:

Middlebury Institute of International Studies at Monterey 460 Pierce Street Monterey, CA 93940 831-647-4000 | www.middlebury.edu/institute

# Salary and Wage Information (includes data for the two calendar years prior to reporting)


Annual salary and wages reported for graduates employed in the field.

Date:

	, , ,	U					
Calendar	Graduates	Graduates	\$20,001	\$35,001	\$40,001	\$45,001	No Salary
Year	Available for	Employed in	-	-	-	-	Information
	Employment	Field	\$25,000	\$40,000	\$45,000	\$50,000	Reported
2021	0	0	0	0	0	0	0
2022	0	0	0	0	0	0	0

A list of sources used to substantiate salary disclosures is available from the school by contacting your academic advisor or a campus staff member.

Initial only after you have had sufficient time to read and understand the information.
Cost of Educational Program
Total charges for the program for students completing on-time in 2021: \$56,850. Additional charges may be incurred if the program is not completed on-time.
Total charges for the program for students completing on-time in 2022: \$57,566. Additional charges may be incurred if the program is not completed on-time.
Student's Initials:Date: Initial only after you have had sufficient time to read and understand the information.



# **Federal Student Loan Debt**

Calendar Year(s)	Most recent three year cohort default rate, as reported by the United State Department of Educatio n.1	The percentage of enrolled students receiving federal student loans to pay for this program.	The average amount of federal student loan debt of graduates who took out federal student loans at this institution.	The percentage of graduates who took out federal student loans to pay for this program.
2021	0.1%	43%	\$62,350	51%
2022	0%	41%	\$53,530	56%

•	rudent loans is called the Cohort Default Rate (CDR). It shows 70 days (9 months) behind on their federal student loans within st recent CDR reported by the U.S. Department of Education.
Student's Initials:Date: Initial only after you have had sufficient time to read and	understand the information.
This fact sheet is filed with the Bureau for Private Postsecond relating to completion rates, placement rates, starting salaries, information as calculated pursuant to state law.	
Any questions a student may have regarding this fact sheet that be directed to the Bureau for Private Postsecondary Education awww.bppe.ca.gov, toll-free telephone number (888) 370-7589 o	at 2535 Capitol Oaks Drive, Suite 400, Sacramento, CA 95833,
Student Name - Print	
Student Signature	Date
20	
Jeff Dayton-Johnson	11/19/2023
School Official	Date



### **Definitions**

- "Number of Students Who Began the Program" means the number of students who began a program who were scheduled to complete the program within 100% of the published program length within the reporting calendar year and excludes all students who cancelled during the cancellation period.
- "Students Available for Graduation" is the number of students who began the program minus the number of students who have died, been incarcerated, or been called to active military duty.
- "Number of On-time Graduates" is the number of students who completed the program within 100% of the published program length within the reporting calendar year.
- "On-time Completion Rate" is the number of on-time graduates divided by the number of students available for graduation.
- "150% Graduates" is the number of students who completed the program within 150% of the program length (includes on-time graduates).
- "150% Completion Rate" is the number of students who completed the program in the reported calendar year within 150% of the published program length, including on-time graduates, divided by the number of students available for graduation.
- "Graduates Available for Employment" means the number of graduates minus the number of graduates unavailable for employment.
- "Graduates Unavailable for Employment" means the graduates who, after graduation, die, become incarcerated, are
  called to active military duty, are international students that leave the United States or do not have a visa allowing
  employment in the United States, or are continuing their education in an accredited or bureau-approved
  postsecondary institution.
- "Graduates Employed in the Field" means graduates who beginning within six months after a student completes the
  applicable educational program are gainfully employed, whose employment has been reported, and for whom the
  institution has documented verification of employment. For occupations for which the state requires passing an
  examination, the six months period begins after the announcement of the examination results for the first examination
  available after a student completes an applicable educational program.
- "Placement Rate Employed in the Field" is calculated by dividing the number of graduates gainfully employed in the field by the number of graduates available for employment.
- "Number of Graduates Taking Exam" is the number of graduates who took the first available exam in the reported calendar year.



- student completed a program.
- "Passage Rate" is calculated by dividing the number of graduates who passed the exam by the number of graduates who took the reported licensing exam.
- "Number Who Passed First Available Exam" is the number of graduates who took and passed the first available licensing exam after completing the program.
- "Salary" is as reported by graduate or graduate's employer.
- "No Salary Information Reported" is the number of graduates for whom, after making reasonable attempts, the school was not able to obtain salary information.

### STUDENT'S RIGHT TO CANCEL

#### STUDENT'S RIGHT TO CANCEL

Students have the right to cancel their enrollment without any penalty or obligations and receive a full refund of charges paid through attendance at the first class session, or the seventh day after enrollment, whichever is later. After the end of the cancellation period, you also have the right to stop school at any time; and you have the right to receive a pro rata refund if you have completed 60 per cent or less of the scheduled days in the current payment period in your program through the last day of attendance.

A student who wishes to withdraw from the Middlebury Institute for academic or personal reasons may petition to do so at any time before the end of any semester. The petition may be obtained from the Records Office. Any refund of tuition will be based on the date of withdrawal. If you are using federal student financial aid funds to pay any portion of your tuition, you are only entitled to a refund of moneys not paid from federal student financial aid program funds. Cancellation shall occur when the student gives a dated, written notice of cancellation to MIIS. The written notice of cancellation, if sent by mail, is effective when deposited in the mail, properly addressed with postage prepaid, and does not require any particular form, so long as it is signed and dated. The student should keep proof of delivery from the post office until any tuition refund is received. If you are using federal student financial aid funds to pay any portion of your tuition, you are only entitled to a refund of moneys not paid from federal student financial aid program funds.

For the purpose of determining a refund under this section, a student shall be deemed to have withdrawn from a program of instruction when any of the following occurs:

- The student notifies the institution of the student's withdrawal or as of the date of the student's withdrawal, whichever is later.
- The institution terminates the student's enrollment for failure to maintain satisfactory progress; failure to abide
  by the rules and regulations of the institution; absences in excess of maximum set forth by the institution;
  and/or failure to meet financial obligations to the School.

NOTICE: YOU MAY ASSERT AGAINST THE HOLDER OF THE PROMISSORY NOTE YOU SIGNED IN ORDER TO FINANCE THE COST OF THE EDUCATIONAL PROGRAM ALL OF THE CLAIMS AND DEFENSES THAT YOU COULD ASSERT AGAINST THIS INSTITUTION, UP TO THE AMOUNT YOU HAVE ALREADY PAID UNDER THE PROMISSORY NOTE.

# SCHOOL PERFORMANCE FACT SHEET CALENDAR YEARS 2021 & 2022

Master of Arts, Teaching Foreign Language 3 semesters

### **On-Time Completion Rates (Graduation Rates)**

Includes data for the two calendar years prior to reporting.

Calendar Year	Number of Students Who Began the Program	Students Available for Graduation	Number of On- Time Graduates	On-Time Completion Rate
2021	9	9	3	33%
2022	8	8	4	50%

Student's Initials:	Date:		
Initial only after y	ou have had sufficient	time to read and ur	nderstand the information.

### Job Placement Rates (includes data for the two calendar years prior to reporting)

Calendar	Number of	Number of	Graduates	Graduates	Placement Rate %
Year	Students	Graduates	Available for	Employed in the	• •
	Who		Employment	Field	Field
	Began				
	Program				
2021	9	9	9	0	0
2022	8	8	8	0	0

You may obtain from the institution a list of the employment positions determined to be in the field for which a student received education and training by contacting your academic advisor or a campus staff member.

# Gainfully Employed Categories (includes data for the two calendar years prior to reporting)

# Part-Time vs. Full-Time Employment

Calendar Year	Graduate Employed in the Field 20-29 Hours Per Week	Graduates Employed in the Field at Least 30 Hours Per Week	Total Graduates Employed in the Field
2021	0	0	0
2022	0	0	0

# Single Position vs. Concurrent Aggregated Position

Calendar Year	Graduates Employed in the Field in a Single Position	Graduates Employed in the Field in Concurrent Aggregated Positions	Total Graduates Employed in the Field
2021	0	0	0
2022	0	0	0

# Self-Employed / Freelance Position

Calendar Year	Graduates Employed who are Self-	Total Graduates	
	Employed or Working Freelance	Employed in the Field	
2021	0	0	
2022	0	0	

### **Institutional Employment**

Calendar Year	Graduates Employed in the Field who are Employed by the Institution, an Employer Owned by the Institution, or an Employer who Shares Ownership with the Institution.	Total Graduates Employed in the Field
2021	0	0
2022	0	0

Student's Initials:	_Date:
Initial only after you have ha	ad sufficient time to read and understand the information.

# License Examination Passage Rates (includes data for the two calendar years prior to reporting)

Calendar Year	Number of Graduates in Calendar Year	Number of Graduates Taking Exam	Number Who Passed First Available Exam	Number Who Failed First Available Exam	Passage Rate
2021	0	0	0	0	N/A
2022	0	0	0	0	N/A

Licensure examination passage data is not available from the state agency administering the examination. We are unable to collect data from # graduates.

Student's Initials:	Date:			
Initial only after y	ou have had sufficie	nt time to read a	nd understand	the information.

Student's Initials:

Middlebury Institute of International Studies at Monterey 460 Pierce Street Monterey, CA 93940 831-647-4000 | www.middlebury.edu/institute

# Salary and Wage Information (includes data for the two calendar years prior to reporting)

Annual salary and wages reported for graduates employed in the field.

Date:

	, , ,	U					
Calendar	Graduates	Graduates	\$20,001	\$35,001	\$40,001	\$45,001	No Salary
Year	Available for	Employed in	-	-	-	-	Information
	Employment	Field	\$25,000	\$40,000	\$45,000	\$50,000	Reported
2021	0	0	0	0	0	0	0
2022	0	0	0	0	0	0	0

A list of sources used to substantiate salary disclosures is available from the school by contacting your academic advisor or a campus staff member.

Initial only after you have had sufficient time to read and understand the information.					
Cost of Educational Program					
Total charges for the program for students completing on-time in 2021: \$63,951. Additional charges may be incurred if the program is not completed on-time.					
Total charges for the program for students completing on-time in 2022: \$60,766. Additional charges may be incurred if the program is not completed on-time.					
Student's Initials:Date: Initial only after you have had sufficient time to read and understand the information.					



# Federal Student Loan Debt

Calendar Year(s)	Most recent three year cohort default rate, as reported by the United State Department of Educatio n.1	The percentage of enrolled students receiving federal student loans to pay for this program.	The average amount of federal student loan debt of graduates who took out federal student loans at this institution.	The percentage of graduates who took out federal student loans to pay for this program.
2021	0.1%	43%	\$62,530	51%
2022	0%	41%	\$65,413	33%

<sup>1</sup> The percentage of students who defaul the percentage of this school's students we three years of when the first payment was	who were more than 270	days (9 months) behind	on their federal student loans within
Student's Initials:Date: Initial only after you have had suffici	ent time to read and un	derstand the informati	on.
This fact sheet is filed with the Bureau for elating to completion rates, placement ransformation as calculated pursuant to state	ates, starting salaries, or	•	• • •
Any questions a student may have regard be directed to the Bureau for Private Posts www.bppe.ca.gov, toll-free telephone num	secondary Education at 2	535 Capitol Oaks Drive	
Student Name - Print			
Student Signature		- Date	
20			
Jeff Dayton-Johnson		11/19/	2023
Schoo	l Official	Date	
			Dago 6 of 0



### **Definitions**

- "Number of Students Who Began the Program" means the number of students who began a program who were scheduled to complete the program within 100% of the published program length within the reporting calendar year and excludes all students who cancelled during the cancellation period.
- "Students Available for Graduation" is the number of students who began the program minus the number of students who have died, been incarcerated, or been called to active military duty.
- "Number of On-time Graduates" is the number of students who completed the program within 100% of the published program length within the reporting calendar year.
- "On-time Completion Rate" is the number of on-time graduates divided by the number of students available for graduation.
- "150% Graduates" is the number of students who completed the program within 150% of the program length (includes on-time graduates).
- "150% Completion Rate" is the number of students who completed the program in the reported calendar year within 150% of the published program length, including on-time graduates, divided by the number of students available for graduation.
- "Graduates Available for Employment" means the number of graduates minus the number of graduates unavailable for employment.
- "Graduates Unavailable for Employment" means the graduates who, after graduation, die, become incarcerated, are
  called to active military duty, are international students that leave the United States or do not have a visa allowing
  employment in the United States, or are continuing their education in an accredited or bureau-approved
  postsecondary institution.
- "Graduates Employed in the Field" means graduates who beginning within six months after a student completes the applicable educational program are gainfully employed, whose employment has been reported, and for whom the institution has documented verification of employment. For occupations for which the state requires passing an examination, the six months period begins after the announcement of the examination results for the first examination available after a student completes an applicable educational program.
- "Placement Rate Employed in the Field" is calculated by dividing the number of graduates gainfully employed in the field by the number of graduates available for employment.
- "Number of Graduates Taking Exam" is the number of graduates who took the first available exam in the reported calendar year.



- student completed a program.
- "Passage Rate" is calculated by dividing the number of graduates who passed the exam by the number of graduates who took the reported licensing exam.
- "Number Who Passed First Available Exam" is the number of graduates who took and passed the first available licensing exam after completing the program.
- "Salary" is as reported by graduate or graduate's employer.
- "No Salary Information Reported" is the number of graduates for whom, after making reasonable attempts, the school was not able to obtain salary information.

### STUDENT'S RIGHT TO CANCEL

#### STUDENT'S RIGHT TO CANCEL

Students have the right to cancel their enrollment without any penalty or obligations and receive a full refund of charges paid through attendance at the first class session, or the seventh day after enrollment, whichever is later. After the end of the cancellation period, you also have the right to stop school at any time; and you have the right to receive a pro rata refund if you have completed 60 per cent or less of the scheduled days in the current payment period in your program through the last day of attendance.

A student who wishes to withdraw from the Middlebury Institute for academic or personal reasons may petition to do so at any time before the end of any semester. The petition may be obtained from the Records Office. Any refund of tuition will be based on the date of withdrawal. If you are using federal student financial aid funds to pay any portion of your tuition, you are only entitled to a refund of moneys not paid from federal student financial aid program funds. Cancellation shall occur when the student gives a dated, written notice of cancellation to MIIS. The written notice of cancellation, if sent by mail, is effective when deposited in the mail, properly addressed with postage prepaid, and does not require any particular form, so long as it is signed and dated. The student should keep proof of delivery from the post office until any tuition refund is received. If you are using federal student financial aid funds to pay any portion of your tuition, you are only entitled to a refund of moneys not paid from federal student financial aid program funds.

For the purpose of determining a refund under this section, a student shall be deemed to have withdrawn from a program of instruction when any of the following occurs:

- The student notifies the institution of the student's withdrawal or as of the date of the student's withdrawal, whichever is later.
- The institution terminates the student's enrollment for failure to maintain satisfactory progress; failure to abide by the rules and regulations of the institution; absences in excess of maximum set forth by the institution; and/or failure to meet financial obligations to the School.

NOTICE: YOU MAY ASSERT AGAINST THE HOLDER OF THE PROMISSORY NOTE YOU SIGNED IN ORDER TO FINANCE THE COST OF THE EDUCATIONAL PROGRAM ALL OF THE CLAIMS AND DEFENSES THAT YOU COULD ASSERT AGAINST THIS INSTITUTION, UP TO THE AMOUNT YOU HAVE ALREADY PAID UNDER THE PROMISSORY NOTE.

### SCHOOL PERFORMANCE FACT SHEET CALENDAR YEARS 2021 & 2022

# Master of Arts, Translation and Interpretation 4 semesters

### **On-Time Completion Rates (Graduation Rates)**

Includes data for the two calendar years prior to reporting.

Calendar Year	Number of Students Who Began the Program	Students Available for Graduation	Number of On- Time Graduates	On-Time Completion Rate
2021	32	32	15	47%
2022	22	22	16	73%

Student's Initials:	:Date:	
Initial only after y	ou have had sufficient	time to read and understand the information.

### Job Placement Rates (includes data for the two calendar years prior to reporting)

Calendar	Number of	Number of	Graduates	Graduates	Placement Rate %
Year	Students	Graduates	Available for	Employed in the	Employed in the
	Who		Employment	Field	Field
	Began				
	Program				
2021	32	32	32	0	0
2022	22	21	21	0	0

You may obtain from the institution a list of the employment positions determined to be in the field for which a student received education and training by contacting your academic advisor or a campus staff member.

# Gainfully Employed Categories (includes data for the two calendar years prior to reporting)

# Part-Time vs. Full-Time Employment

Calendar Year	Graduate Employed in the Field 20-29 Hours Per Week	Graduates Employed in the Field at Least 30 Hours Per Week	Total Graduates Employed in the Field
2021	0	0	0
2022	0	0	0

# Single Position vs. Concurrent Aggregated Position

Calendar Year	Graduates Employed in the Field in a Single Position	Graduates Employed in the Field in Concurrent Aggregated Positions	Total Graduates Employed in the Field
2021	0	0	0
2022	0	0	0

# 1955

# Self-Employed / Freelance Position

Calendar Year	Graduates Employed who are Self-	Total Graduates
	Employed or Working Freelance	Employed in the Field
2021	0	0
2022	0	0

### **Institutional Employment**

Calendar Year	Graduates Employed in the Field who are Employed by the Institution, an Employer Owned by the Institution, or an Employer who Shares Ownership with the Institution.	Total Graduates Employed in the Field
2021	0	0
2022	0	0

Student's Initials	:Date:	
Initial only after y	ou have had suffici	ent time to read and understand the information.

# License Examination Passage Rates (includes data for the two calendar years prior to reporting)

Calendar Year	Number of Graduates in Calendar Year	Number of Graduates Taking Exam	Number Who Passed First Available Exam	Number Who Failed First Available Exam	Passage Rate
2021	0	0	0	0	N/A
2022	0	0	0	0	N/A

	Licensure examination passage data is	s not available from	the state agency a	administering the	examination. \	We are
ı	unable to collect data from # graduates	<b>S</b> .				

Student's Initials:	Date:	
Initial only after yo	u have had sufficient time to r	ead and understand the information.

Student's Initials:

Middlebury Institute of International Studies at Monterey 460 Pierce Street Monterey, CA 93940 831-647-4000 | www.middlebury.edu/institute

# Salary and Wage Information (includes data for the two calendar years prior to reporting)

# Annual salary and wages reported for graduates employed in the field.

Date:

		•		_			
Calendar	Graduates	Graduates	\$20,001	\$35,001	\$40,001	\$45,001	No Salary
Year	Available for	Employed in	-	-	-	-	Information
	Employment	Field	\$25,000	\$40,000	\$45,000	\$50,000	Reported
2021	0	0	0	0	0	0	0
2022	0	0	0	0	0	0	0

A list of sources used to substantiate salary disclosures is available from the school by contacting your academic advisor or a campus staff member.

nitial only after you have had sufficient time to read and understand the information.				
	Cost of Educational Program			
Total charges for the program is not completed	gram for students completing on-time in 2021: \$85,268. Additional charges may be incurred if the lon-time.			
Total charges for the program is not completed	gram for students completing on-time in 2022: \$89,532. Additional charges may be incurred if the lon-time.			
	Date: re had sufficient time to read and understand the information.			



Most recent three year cohort default

Calendar

Year(s)

Middlebury Institute of International Studies at Monterey 460 Pierce Street Monterey, CA 93940 831-647-4000 | www.middlebury.edu/institute

The average amount

of federal student

Date

**Federal Student Loan Debt** 

The percentage of graduates


who took out federal student

rear(s)	rate, as reported by the United State Department of Educatio	students receiving federal student loans to pay for	loan debt of graduates who took out federal student loans at this	loans to pay for this program.	
	n.1	this program.	institution.		
2021	0.1%	43%	\$62,350	51%	
2022	0%	41%	\$67,706	19%	
¹The percentage of students who defaulted on their federal student loans is called the Cohort Default Rate (CDR). It shows the percentage of this school's students who were more than 270 days (9 months) behind on their federal student loans within three years of when the first payment was due. This is the most recent CDR reported by the U.S. Department of Education.  Student's Initials:					
relating to comple		es, starting salaries, or	<del>-</del>	of any information you may have rates, this fact sheet contains the	
be directed to the I	•	condary Education at 2	535 Capitol Oaks Drive,	ily answered by the institution may Suite 400, Sacramento, CA 95833,	
Student Name - P	rint				
Student Signature Date					
20					
Jeff Dayton-Johns	son		11/19/2	2023	

School Official

The percentage

of enrolled



### **Definitions**

- "Number of Students Who Began the Program" means the number of students who began a program who were scheduled to complete the program within 100% of the published program length within the reporting calendar year and excludes all students who cancelled during the cancellation period.
- "Students Available for Graduation" is the number of students who began the program minus the number of students who have died, been incarcerated, or been called to active military duty.
- "Number of On-time Graduates" is the number of students who completed the program within 100% of the published program length within the reporting calendar year.
- "On-time Completion Rate" is the number of on-time graduates divided by the number of students available for graduation.
- "150% Graduates" is the number of students who completed the program within 150% of the program length (includes on-time graduates).
- "150% Completion Rate" is the number of students who completed the program in the reported calendar year within 150% of the published program length, including on-time graduates, divided by the number of students available for graduation.
- "Graduates Available for Employment" means the number of graduates minus the number of graduates unavailable for employment.
- "Graduates Unavailable for Employment" means the graduates who, after graduation, die, become incarcerated, are
  called to active military duty, are international students that leave the United States or do not have a visa allowing
  employment in the United States, or are continuing their education in an accredited or bureau-approved
  postsecondary institution.
- "Graduates Employed in the Field" means graduates who beginning within six months after a student completes the
  applicable educational program are gainfully employed, whose employment has been reported, and for whom the
  institution has documented verification of employment. For occupations for which the state requires passing an
  examination, the six months period begins after the announcement of the examination results for the first examination
  available after a student completes an applicable educational program.
- "Placement Rate Employed in the Field" is calculated by dividing the number of graduates gainfully employed in the field by the number of graduates available for employment.
- "Number of Graduates Taking Exam" is the number of graduates who took the first available exam in the reported calendar year.



- student completed a program.
- "Passage Rate" is calculated by dividing the number of graduates who passed the exam by the number of graduates who took the reported licensing exam.
- "Number Who Passed First Available Exam" is the number of graduates who took and passed the first available licensing exam after completing the program.
- "Salary" is as reported by graduate or graduate's employer.
- "No Salary Information Reported" is the number of graduates for whom, after making reasonable attempts, the school was not able to obtain salary information.

### STUDENT'S RIGHT TO CANCEL

#### STUDENT'S RIGHT TO CANCEL

Students have the right to cancel their enrollment without any penalty or obligations and receive a full refund of charges paid through attendance at the first class session, or the seventh day after enrollment, whichever is later. After the end of the cancellation period, you also have the right to stop school at any time; and you have the right to receive a pro rata refund if you have completed 60 per cent or less of the scheduled days in the current payment period in your program through the last day of attendance.

A student who wishes to withdraw from the Middlebury Institute for academic or personal reasons may petition to do so at any time before the end of any semester. The petition may be obtained from the Records Office. Any refund of tuition will be based on the date of withdrawal. If you are using federal student financial aid funds to pay any portion of your tuition, you are only entitled to a refund of moneys not paid from federal student financial aid program funds. Cancellation shall occur when the student gives a dated, written notice of cancellation to MIIS. The written notice of cancellation, if sent by mail, is effective when deposited in the mail, properly addressed with postage prepaid, and does not require any particular form, so long as it is signed and dated. The student should keep proof of delivery from the post office until any tuition refund is received. If you are using federal student financial aid funds to pay any portion of your tuition, you are only entitled to a refund of moneys not paid from federal student financial aid program funds.

For the purpose of determining a refund under this section, a student shall be deemed to have withdrawn from a program of instruction when any of the following occurs:

- The student notifies the institution of the student's withdrawal or as of the date of the student's withdrawal, whichever is later.
- The institution terminates the student's enrollment for failure to maintain satisfactory progress; failure to abide by the rules and regulations of the institution; absences in excess of maximum set forth by the institution; and/or failure to meet financial obligations to the School.

NOTICE: YOU MAY ASSERT AGAINST THE HOLDER OF THE PROMISSORY NOTE YOU SIGNED IN ORDER TO FINANCE THE COST OF THE EDUCATIONAL PROGRAM ALL OF THE CLAIMS AND DEFENSES THAT YOU COULD ASSERT AGAINST THIS INSTITUTION, UP TO THE AMOUNT YOU HAVE ALREADY PAID UNDER THE PROMISSORY NOTE.

# SCHOOL PERFORMANCE FACT SHEET CALENDAR YEARS 2021 & 2022

Master of Arts, Translation and Localization

Management

4 semesters

### **On-Time Completion Rates (Graduation Rates)**

Includes data for the two calendar years prior to reporting.

Calendar Year	Number of Students Who Began the Program	Students Available for Graduation	Number of On- Time Graduates	On-Time Completion Rate
2021	74	74	55	74%
2022	68	68	63	93%

Student's Initials:	Date:		
Initial only after you have	e had sufficient ti	ime to read and und	erstand the information.

### Job Placement Rates (includes data for the two calendar years prior to reporting)

Calendar	Number of	Number of	Graduates	Graduates	Placement Rate %
Year	Students	Graduates	Available for	Employed in the	Employed in the
	Who		Employment	Field	Field
	Began				
	Program				
2021	74	74	74	0	0
2022	68	65	65	0	0

You may obtain from the institution a list of the employment positions determined to be in the field for which a student received education and training by contacting your academic advisor or a campus staff member.

# Gainfully Employed Categories (includes data for the two calendar years prior to reporting)

# Part-Time vs. Full-Time Employment

	Calendar Year	Graduate Employed in the Field 20-29 Hours Per Week	Graduates Employed in the Field at Least 30 Hours Per Week	Total Graduates Employed in the Field
	2021	0	0	0
ſ	2022	0	0	0

### Single Position vs. Concurrent Aggregated Position

Calendar Year	Graduates Employed in the Field in a Single Position	Graduates Employed in the Field in Concurrent Aggregated Positions	Total Graduates Employed in the Field
2021	0	0	0
2022	0	0	0



### Self-Employed / Freelance Position

Calendar Year	Graduates Employed who are Self-	Total Graduates
	Employed or Working Freelance	Employed in the Field
2021	0	0
2022	0	0

### **Institutional Employment**

Calendar Year	Graduates Employed in the Field who are Employed by the Institution, an Employer Owned by the Institution, or an Employer who Shares Ownership with the Institution.	Total Graduates Employed in the Field
2021	0	0
2022	0	0

Student's Initials:	Date:	
Initial only after v	ou have had sufficie	ent time to read and understand the information.

# License Examination Passage Rates (includes data for the two calendar years prior to reporting)

Calendar Year	Number of Graduates in Calendar Year	Number of Graduates Taking Exam	Number Who Passed First Available Exam	Number Who Failed First Available Exam	Passage Rate
2021	0	0	0	0	N/A
2022	0	0	0	0	N/A

Licensure examination passage data is not available from the state agency administering the examination. We are unable to collect data from # graduates.

Student's Initials:	Date:	
Initial only after yo	ou have had sufficient time	to read and understand the information.

Student's Initials:

Middlebury Institute of International Studies at Monterey 460 Pierce Street Monterey, CA 93940 831-647-4000 | www.middlebury.edu/institute

# Salary and Wage Information (includes data for the two calendar years prior to reporting)

Annual salary and wages reported for graduates employed in the field.

Date:

	, , ,	U					
Calendar	Graduates	Graduates	\$20,001	\$35,001	\$40,001	\$45,001	No Salary
Year	Available for	Employed in	-	-	-	-	Information
	Employment	Field	\$25,000	\$40,000	\$45,000	\$50,000	Reported
2021	0	0	0	0	0	0	0
2022	0	0	0	0	0	0	0

A list of sources used to substantiate salary disclosures is available from the school by contacting your academic advisor or a campus staff member.


Initial only after you have had sufficient time to read and understand the information.					
Cost of Educational Program					
Total charges for the program for students completing on-time in 2021: \$85,268. Additional charges may be incurred if the program is not completed on-time.					
Total charges for the program for students completing on-time in 2022: \$89,532. Additional charges may be incurred if the program is not completed on-time.					
Student's Initials:Date: Initial only after you have had sufficient time to read and understand the information.					



**Federal Student Loan Debt** 

Calendar Year(s)	Most recent three year cohort default rate, as reported by the United State Department of Educatio n.1	The percentage of enrolled students receiving federal student loans to pay for this program.	The average amount of federal student loan debt of graduates who took out federal student loans at this institution.	The percentage of graduates who took out federal student loans to pay for this program.
2021	0.1%	43%	\$62,530	51%
2022	0%	45%	\$0	0%

the percentage of this school's students who were more that	al student loans is called the Cohort Default Rate (CDR). It shows an 270 days (9 months) behind on their federal student loans within most recent CDR reported by the U.S. Department of Education.
Student's Initials:Date: Initial only after you have had sufficient time to read a	nd understand the information.
	ondary Education. Regardless of any information you may have ries, or license exam passage rates, this fact sheet contains the
	that have not been satisfactorily answered by the institution may on at 2535 Capitol Oaks Drive, Suite 400, Sacramento, CA 95833, 9 or by fax (916) 263-1897.
Student Name - Print	
Student Signature	Date
Jeff Dayton-Johnson	11/19/2023
School Official	Date



### **Definitions**

- "Number of Students Who Began the Program" means the number of students who began a program who were scheduled to complete the program within 100% of the published program length within the reporting calendar year and excludes all students who cancelled during the cancellation period.
- "Students Available for Graduation" is the number of students who began the program minus the number of students who have died, been incarcerated, or been called to active military duty.
- "Number of On-time Graduates" is the number of students who completed the program within 100% of the published program length within the reporting calendar year.
- "On-time Completion Rate" is the number of on-time graduates divided by the number of students available for graduation.
- "150% Graduates" is the number of students who completed the program within 150% of the program length (includes on-time graduates).
- "150% Completion Rate" is the number of students who completed the program in the reported calendar year within 150% of the published program length, including on-time graduates, divided by the number of students available for graduation.
- "Graduates Available for Employment" means the number of graduates minus the number of graduates unavailable for employment.
- "Graduates Unavailable for Employment" means the graduates who, after graduation, die, become incarcerated, are
  called to active military duty, are international students that leave the United States or do not have a visa allowing
  employment in the United States, or are continuing their education in an accredited or bureau-approved
  postsecondary institution.
- "Graduates Employed in the Field" means graduates who beginning within six months after a student completes the
  applicable educational program are gainfully employed, whose employment has been reported, and for whom the
  institution has documented verification of employment. For occupations for which the state requires passing an
  examination, the six months period begins after the announcement of the examination results for the first examination
  available after a student completes an applicable educational program.
- "Placement Rate Employed in the Field" is calculated by dividing the number of graduates gainfully employed in the field by the number of graduates available for employment.
- "Number of Graduates Taking Exam" is the number of graduates who took the first available exam in the reported calendar year.



- student completed a program.
- "Passage Rate" is calculated by dividing the number of graduates who passed the exam by the number of graduates who took the reported licensing exam.
- "Number Who Passed First Available Exam" is the number of graduates who took and passed the first available licensing exam after completing the program.
- "Salary" is as reported by graduate or graduate's employer.
- "No Salary Information Reported" is the number of graduates for whom, after making reasonable attempts, the school was not able to obtain salary information.

### STUDENT'S RIGHT TO CANCEL

#### STUDENT'S RIGHT TO CANCEL

Students have the right to cancel their enrollment without any penalty or obligations and receive a full refund of charges paid through attendance at the first class session, or the seventh day after enrollment, whichever is later. After the end of the cancellation period, you also have the right to stop school at any time; and you have the right to receive a pro rata refund if you have completed 60 per cent or less of the scheduled days in the current payment period in your program through the last day of attendance.

A student who wishes to withdraw from the Middlebury Institute for academic or personal reasons may petition to do so at any time before the end of any semester. The petition may be obtained from the Records Office. Any refund of tuition will be based on the date of withdrawal. If you are using federal student financial aid funds to pay any portion of your tuition, you are only entitled to a refund of moneys not paid from federal student financial aid program funds. Cancellation shall occur when the student gives a dated, written notice of cancellation to MIIS. The written notice of cancellation, if sent by mail, is effective when deposited in the mail, properly addressed with postage prepaid, and does not require any particular form, so long as it is signed and dated. The student should keep proof of delivery from the post office until any tuition refund is received. If you are using federal student financial aid funds to pay any portion of your tuition, you are only entitled to a refund of moneys not paid from federal student financial aid program funds.

For the purpose of determining a refund under this section, a student shall be deemed to have withdrawn from a program of instruction when any of the following occurs:

- The student notifies the institution of the student's withdrawal or as of the date of the student's withdrawal, whichever is later.
- The institution terminates the student's enrollment for failure to maintain satisfactory progress; failure to abide by the rules and regulations of the institution; absences in excess of maximum set forth by the institution; and/or failure to meet financial obligations to the School.

NOTICE: YOU MAY ASSERT AGAINST THE HOLDER OF THE PROMISSORY NOTE YOU SIGNED IN ORDER TO FINANCE THE COST OF THE EDUCATIONAL PROGRAM ALL OF THE CLAIMS AND DEFENSES THAT YOU COULD ASSERT AGAINST THIS INSTITUTION, UP TO THE AMOUNT YOU HAVE ALREADY PAID UNDER THE PROMISSORY NOTE.

### SCHOOL PERFORMANCE FACT SHEET CALENDAR YEARS 2021 & 2022

# Master of Arts, Translation 4 semesters

### **On-Time Completion Rates (Graduation Rates)**

Includes data for the two calendar years prior to reporting.

Calendar Year	Number of Students Who Began the Program	Students Available for Graduation	Number of On- Time Graduates	On-Time Completion Rate
2021	6	6	4	67%
2022	17	17	17	100%

Student's Initial	ls:Date:		
Initial only after	you have had sufficie	nt time to read and	understand the information.

### Job Placement Rates (includes data for the two calendar years prior to reporting)

Calendar	Number of	Number of	Graduates	Graduates	Placement Rate %
Year	Students	Graduates	Available for	Employed in the	Employed in the
	Who		Employment	Field	Field
	Began				
	Program				
2021	6	6	6	0	0
2022	17	17	17	0	0

You may obtain from the institution a list of the employment positions determined to be in the field for which a student received education and training by contacting your academic advisor or a campus staff member.

# Gainfully Employed Categories (includes data for the two calendar years prior to reporting)

# Part-Time vs. Full-Time Employment

Calendar Year	Graduate Employed in the Field 20-29 Hours Per Week	Graduates Employed in the Field at Least 30 Hours Per Week	Total Graduates Employed in the Field
2021	0	0	0
2022	0	0	0

# **Single Position vs. Concurrent Aggregated Position**

Calendar Year	Graduates Employed in the Field in a Single Position	Graduates Employed in the Field in Concurrent Aggregated Positions	Total Graduates Employed in the Field
2021	0	0	0
2022	0	0	0

### **Self-Employed / Freelance Position**

Calendar Year	Graduates Employed who are Self-	Total Graduates
	Employed or Working Freelance	Employed in the Field
2021	0	0
2022	0	0

### **Institutional Employment**

Calendar Year	Graduates Employed in the Field who are Employed by the Institution, an Employer Owned by the Institution, or an Employer who Shares Ownership with the Institution.	Total Graduates Employed in the Field
2021	0	0
2022	0	0

Student's Initials	:Date:	
Initial only after y	ou have had suff	ficient time to read and understand the information.

# License Examination Passage Rates (includes data for the two calendar years prior to reporting)

Calendar Year	Number of Graduates in Calendar Year	Number of Graduates Taking Exam	Number Who Passed First Available Exam	Number Who Failed First Available Exam	Passage Rate
2021	0	0	0	0	N/A
2022	0	0	0	0	N/A

Licensure examination passage data is not available from the state agency administering the examination.	We are
unable to collect data from # graduates.	

Student's Initials:	Date:	
Initial only after yo	u have had sufficient time t	to read and understand the information.

Student's Initials:

Middlebury Institute of International Studies at Monterey 460 Pierce Street Monterey, CA 93940 831-647-4000 | www.middlebury.edu/institute

### Salary and Wage Information (includes data for the two calendar years prior to reporting)


### Annual salary and wages reported for graduates employed in the field.

Date:

		•		_			
Calendar	Graduates	Graduates	\$20,001	\$35,001	\$40,001	\$45,001	No Salary
Year	Available for	Employed in	-	-	-	-	Information
	Employment	Field	\$25,000	\$40,000	\$45,000	\$50,000	Reported
2021	0	0	0	0	0	0	0
2022	0	0	0	0	0	0	0

A list of sources used to substantiate salary disclosures is available from the school by contacting your academic advisor or a campus staff member.

Initial only after you have had sufficient time to read and understand the information.				
	Cost of Educational Program			
Total charges for the program is not completed	gram for students completing on-time in 2021: \$85,268. Additional charges may be incurred if the lon-time.			
Total charges for the program is not completed	gram for students completing on-time in 2022: \$89,532. Additional charges may be incurred if the lon-time.			
	Date: re had sufficient time to read and understand the information.			



# **Federal Student Loan Debt**

Calendar Year(s)	Most recent three year cohort default rate, as reported by the United State Department of Educatio n.1	The percentage of enrolled students in 2021-22 receiving federal student loans to pay for this program.	The average amount of federal student loan debt of 2021 graduates who took out federal student loans at this institution.	The percentage of graduates in 2021 who took out federal student loans to pay for this program.
2021	0.1%	43%	\$62,530	51%
2022	0%	41%	\$56,562	25%

•		70 days (9 months) behind on their federal student loast recent CDR reported by the U.S. Department of Ed	
Student's Initials: Initial only after you have ha	_Date: ad sufficient time to read and	understand the information.	
	acement rates, starting salaries	lary Education. Regardless of any information you n, or license exam passage rates, this fact sheet cor	-
• •	vate Postsecondary Education	at have not been satisfactorily answered by the instituat 2535 Capitol Oaks Drive, Suite 400, Sacramento, Cor by fax (916) 263-1897.	•
Student Name - Print			
Student Signature		Date	
20			
Jeff Dayton-Johnson		4440,0000	
	School Official	11/19/2023 Date	



#### **Definitions**

- "Number of Students Who Began the Program" means the number of students who began a program who were scheduled to complete the program within 100% of the published program length within the reporting calendar year and excludes all students who cancelled during the cancellation period.
- "Students Available for Graduation" is the number of students who began the program minus the number of students who have died, been incarcerated, or been called to active military duty.
- "Number of On-time Graduates" is the number of students who completed the program within 100% of the published program length within the reporting calendar year.
- "On-time Completion Rate" is the number of on-time graduates divided by the number of students available for graduation.
- "150% Graduates" is the number of students who completed the program within 150% of the program length (includes on-time graduates).
- "150% Completion Rate" is the number of students who completed the program in the reported calendar year within 150% of the published program length, including on-time graduates, divided by the number of students available for graduation.
- "Graduates Available for Employment" means the number of graduates minus the number of graduates unavailable for employment.
- "Graduates Unavailable for Employment" means the graduates who, after graduation, die, become incarcerated, are
  called to active military duty, are international students that leave the United States or do not have a visa allowing
  employment in the United States, or are continuing their education in an accredited or bureau-approved
  postsecondary institution.
- "Graduates Employed in the Field" means graduates who beginning within six months after a student completes the
  applicable educational program are gainfully employed, whose employment has been reported, and for whom the
  institution has documented verification of employment. For occupations for which the state requires passing an
  examination, the six months period begins after the announcement of the examination results for the first examination
  available after a student completes an applicable educational program.
- "Placement Rate Employed in the Field" is calculated by dividing the number of graduates gainfully employed in the field by the number of graduates available for employment.
- "Number of Graduates Taking Exam" is the number of graduates who took the first available exam in the reported calendar year.



- student completed a program.
- "Passage Rate" is calculated by dividing the number of graduates who passed the exam by the number of graduates who took the reported licensing exam.
- "Number Who Passed First Available Exam" is the number of graduates who took and passed the first available licensing exam after completing the program.
- "Salary" is as reported by graduate or graduate's employer.
- "No Salary Information Reported" is the number of graduates for whom, after making reasonable attempts, the school was not able to obtain salary information.

#### STUDENT'S RIGHT TO CANCEL

#### STUDENT'S RIGHT TO CANCEL

Students have the right to cancel their enrollment without any penalty or obligations and receive a full refund of charges paid through attendance at the first class session, or the seventh day after enrollment, whichever is later. After the end of the cancellation period, you also have the right to stop school at any time; and you have the right to receive a pro rata refund if you have completed 60 per cent or less of the scheduled days in the current payment period in your program through the last day of attendance.

A student who wishes to withdraw from the Middlebury Institute for academic or personal reasons may petition to do so at any time before the end of any semester. The petition may be obtained from the Records Office. Any refund of tuition will be based on the date of withdrawal. If you are using federal student financial aid funds to pay any portion of your tuition, you are only entitled to a refund of moneys not paid from federal student financial aid program funds. Cancellation shall occur when the student gives a dated, written notice of cancellation to MIIS. The written notice of cancellation, if sent by mail, is effective when deposited in the mail, properly addressed with postage prepaid, and does not require any particular form, so long as it is signed and dated. The student should keep proof of delivery from the post office until any tuition refund is received. If you are using federal student financial aid funds to pay any portion of your tuition, you are only entitled to a refund of moneys not paid from federal student financial aid program funds.

For the purpose of determining a refund under this section, a student shall be deemed to have withdrawn from a program of instruction when any of the following occurs:

- The student notifies the institution of the student's withdrawal or as of the date of the student's withdrawal, whichever is later.
- The institution terminates the student's enrollment for failure to maintain satisfactory progress; failure to abide
  by the rules and regulations of the institution; absences in excess of maximum set forth by the institution;
  and/or failure to meet financial obligations to the School.

NOTICE: YOU MAY ASSERT AGAINST THE HOLDER OF THE PROMISSORY NOTE YOU SIGNED IN ORDER TO FINANCE THE COST OF THE EDUCATIONAL PROGRAM ALL OF THE CLAIMS AND DEFENSES THAT YOU COULD ASSERT AGAINST THIS INSTITUTION, UP TO THE AMOUNT YOU HAVE ALREADY PAID UNDER THE PROMISSORY NOTE.

# SCHOOL PERFORMANCE FACT SHEET CALENDAR YEARS 2021 & 2022

Joint Master of Arts, International Education
Management and Master of Public Administration
4 semesters

#### **On-Time Completion Rates (Graduation Rates)**

Includes data for the two calendar years prior to reporting.

Calendar Year	Number of Students Who Began the Program	Students Available for Graduation	Number of On- Time Graduates	On-Time Completion Rate
2021	0	0	0	0%
2022	10	10	0	0%

Student's Initials:	_Date:
Initial only after you have ha	ad sufficient time to read and understand the information.

## Job Placement Rates (includes data for the two calendar years prior to reporting)

Calendar	Number of	Number of	Graduates	Graduates	Placement Rate %
Year	Students Who Began Program	Graduates	Available for Employment	Employed in the Field	Employed in the Field
2021	0	0	0	0	0
2022	10	10	10	0	0

You may obtain from the institution a list of the employment positions determined to be in the field for which a student received education and training by contacting your academic advisor or a campus staff member.

### Gainfully Employed Categories (includes data for the two calendar years prior to reporting)

#### Part-Time vs. Full-Time Employment

Calendar Year	Graduate Employed in the Field 20-29 Hours Per Week	Graduates Employed in the Field at Least 30 Hours Per Week	Total Graduates Employed in the Field
2021	0	0	0
2022	0	0	0

#### Single Position vs. Concurrent Aggregated Position

Calendar Year	Graduates Employed in the Field in a Single Position	Graduates Employed in the Field in Concurrent Aggregated Positions	Total Graduates Employed in the Field
2021	0	0	0
2022	0	0	0



#### Self-Employed / Freelance Position

Calendar Year	Graduates Employed who are Self-	Total Graduates	
	Employed or Working Freelance	Employed in the Field	
2021	0	0	
2022	0	0	

#### **Institutional Employment**

Calendar Year	Graduates Employed in the Field who are Employed by the Institution, an Employer Owned by the Institution, or an Employer who Shares Ownership with the Institution.	Total Graduates Employed in the Field
2021	0	0
2022	0	0

Student's Initials:	Date:	
Initial only after v	ou have had sufficie	ent time to read and understand the information.

# License Examination Passage Rates (includes data for the two calendar years prior to reporting)

Calendar Year	Number of Graduates in Calendar Year	Number of Graduates Taking Exam	Number Who Passed First Available Exam	Number Who Failed First Available Exam	Passage Rate
2021	0	0	0	0	N/A
2022	0	0	0	0	N/A

Licensure examination passage data is not available from the state agency administering the examination. We are unable to collect data from # graduates.

Student's Initials:	Date:	
Initial only after yo	ou have had sufficient time	to read and understand the information.

Student's Initials:

Middlebury Institute of International Studies at Monterey 460 Pierce Street Monterey, CA 93940 831-647-4000 | www.middlebury.edu/institute

### Salary and Wage Information (includes data for the two calendar years prior to reporting)

Annual salary and wages reported for graduates employed in the field.

Date:

		•		_			
Calendar	Graduates	Graduates	\$20,001	\$35,001	\$40,001	\$45,001	No Salary
Year	Available for	Employed in	-	-	-	-	Information
	Employment	Field	\$25,000	\$40,000	\$45,000	\$50,000	Reported
2021	0	0	0	0	0	0	0
2022	0	0	0	0	0	0	0

A list of sources used to substantiate salary disclosures is available from the school by contacting your academic advisor or a campus staff member.

nitial only after you have had sufficient time to read and understand the information.				
Cost of Educational Program				
Total charges for the program for students completing on-time in 2021: \$85,268. Additional charges may be incurred if the program is not completed on-time.				
Total charges for the program for students completing on-time in 2022: \$89,532. Additional charges may be incurred if the program is not completed on-time.				
Student's Initials:Date: Initial only after you have had sufficient time to read and understand the information.				



# **Federal Student Loan Debt**

Calendar Year(s)	Most recent three year cohort default rate, as reported by the United State Department of Educatio n.1	The percentage of enrolled students receiving federal student loans to pay for this program.	The average amount of federal student loan debt of graduates who took out federal student loans at this institution.	The percentage of graduates who took out federal student loans to pay for this program.
2021	0.1%	43%	\$62,530	51%
2022	0%	41%	\$64,289	48%

2022	0%	41%	\$64,289	48%
the percentage of	this school's students v	vho were more than 270	days (9 months) behind	phort Default Rate (CDR). It shows on their federal student loans within he U.S. Department of Education.
his fact sheet is fi elating to completion	you have had sufficientled with the Bureau for	Private Postsecondary es, starting salaries, or	_	on. of any information you may have rates, this fact sheet contains the
pe directed to the E	,	econdary Education at 2	2535 Capitol Oaks Drive,	ily answered by the institution may Suite 400, Sacramento, CA 95833,
Student Name - Pr	int			
Student Signature			Date	
20				
Jeff Dayton-J	lohnson		11/19/2023	

School Official	Date	
		Page 7 of 9
		i aye i Ui 3



#### **Definitions**

- "Number of Students Who Began the Program" means the number of students who began a program who were scheduled to complete the program within 100% of the published program length within the reporting calendar year and excludes all students who cancelled during the cancellation period.
- "Students Available for Graduation" is the number of students who began the program minus the number of students who have died, been incarcerated, or been called to active military duty.
- "Number of On-time Graduates" is the number of students who completed the program within 100% of the published program length within the reporting calendar year.
- "On-time Completion Rate" is the number of on-time graduates divided by the number of students available for graduation.
- "150% Graduates" is the number of students who completed the program within 150% of the program length (includes on-time graduates).
- "150% Completion Rate" is the number of students who completed the program in the reported calendar year within 150% of the published program length, including on-time graduates, divided by the number of students available for graduation.
- "Graduates Available for Employment" means the number of graduates minus the number of graduates unavailable for employment.
- "Graduates Unavailable for Employment" means the graduates who, after graduation, die, become incarcerated, are
  called to active military duty, are international students that leave the United States or do not have a visa allowing
  employment in the United States, or are continuing their education in an accredited or bureau-approved
  postsecondary institution.
- "Graduates Employed in the Field" means graduates who beginning within six months after a student completes the
  applicable educational program are gainfully employed, whose employment has been reported, and for whom the
  institution has documented verification of employment. For occupations for which the state requires passing an
  examination, the six months period begins after the announcement of the examination results for the first examination
  available after a student completes an applicable educational program.
- "Placement Rate Employed in the Field" is calculated by dividing the number of graduates gainfully employed in the field by the number of graduates available for employment.
- "Number of Graduates Taking Exam" is the number of graduates who took the first available exam in the reported calendar year.



- student completed a program.
- "Passage Rate" is calculated by dividing the number of graduates who passed the exam by the number of graduates who took the reported licensing exam.
- "Number Who Passed First Available Exam" is the number of graduates who took and passed the first available licensing exam after completing the program.
- "Salary" is as reported by graduate or graduate's employer.
- "No Salary Information Reported" is the number of graduates for whom, after making reasonable attempts, the school was not able to obtain salary information.

#### **STUDENT'S RIGHT TO CANCEL**

#### STUDENT'S RIGHT TO CANCEL

Students have the right to cancel their enrollment without any penalty or obligations and receive a full refund of charges paid through attendance at the first class session, or the seventh day after enrollment, whichever is later. After the end of the cancellation period, you also have the right to stop school at any time; and you have the right to receive a pro rata refund if you have completed 60 per cent or less of the scheduled days in the current payment period in your program through the last day of attendance.

A student who wishes to withdraw from the Middlebury Institute for academic or personal reasons may petition to do so at any time before the end of any semester. The petition may be obtained from the Records Office. Any refund of tuition will be based on the date of withdrawal. If you are using federal student financial aid funds to pay any portion of your tuition, you are only entitled to a refund of moneys not paid from federal student financial aid program funds. Cancellation shall occur when the student gives a dated, written notice of cancellation to MIIS. The written notice of cancellation, if sent by mail, is effective when deposited in the mail, properly addressed with postage prepaid, and does not require any particular form, so long as it is signed and dated. The student should keep proof of delivery from the post office until any tuition refund is received. If you are using federal student financial aid funds to pay any portion of your tuition, you are only entitled to a refund of moneys not paid from federal student financial aid program funds.

For the purpose of determining a refund under this section, a student shall be deemed to have withdrawn from a program of instruction when any of the following occurs:

- The student notifies the institution of the student's withdrawal or as of the date of the student's withdrawal, whichever is later.
- The institution terminates the student's enrollment for failure to maintain satisfactory progress; failure to abide
  by the rules and regulations of the institution; absences in excess of maximum set forth by the institution;
  and/or failure to meet financial obligations to the School.

NOTICE: YOU MAY ASSERT AGAINST THE HOLDER OF THE PROMISSORY NOTE YOU SIGNED IN ORDER TO FINANCE THE COST OF THE EDUCATIONAL PROGRAM ALL OF THE CLAIMS AND DEFENSES THAT YOU COULD ASSERT AGAINST THIS INSTITUTION, UP TO THE AMOUNT YOU HAVE ALREADY PAID UNDER THE PROMISSORY NOTE.

# SCHOOL PERFORMANCE FACT SHEET CALENDAR YEARS 2021 & 2022

Joint Master of Arts, International Policy & Development and International Trade and Economic Diplomacy 4 semesters

#### **On-Time Completion Rates (Graduation Rates)**

Includes data for the two calendar years prior to reporting.

Calendar Year	Number of Students Who Began the Program	Students Available for Graduation	Number of On- Time Graduates	On-Time Completion Rate
2021	0	0	0	0%
2022	5	5	2	40%

Student's Initials:	Date:		
Initial only after vo	ou have had sufficient t	me to read and un	nderstand the information.

#### Job Placement Rates (includes data for the two calendar years prior to reporting)

Calendar	Number of	Number of	Graduates	Graduates	Placement Rate %
Year	Students Who Began Program	Graduates	Available for Employment	Employed in the Field	Employed in the Field
2021	0	0	0	0	0
2022	5	4	4	0	0

You may obtain from the institution a list of the employment positions determined to be in the field for which a student received education and training by contacting your academic advisor or a campus staff member.

### Gainfully Employed Categories (includes data for the two calendar years prior to reporting)

#### Part-Time vs. Full-Time Employment

Calendar Year	Graduate Employed in the Field 20-29 Hours Per Week	Graduates Employed in the Field at Least 30 Hours Per Week	Total Graduates Employed in the Field
2021	0	0	0
2022	0	0	0

#### Single Position vs. Concurrent Aggregated Position

Calendar Year	Graduates Employed in the Field in a Single Position	Graduates Employed in the Field in Concurrent Aggregated Positions	Total Graduates Employed in the Field
2021	0	0	0
2022	0	0	0



#### Self-Employed / Freelance Position

Calendar Year	Graduates Employed who are Self-	Total Graduates
	Employed or Working Freelance	Employed in the Field
2021	0	0
2022	0	0

#### **Institutional Employment**

Calendar Year	Graduates Employed in the Field who are Employed by the Institution, an Employer Owned by the Institution, or an Employer who Shares Ownership with the Institution.	Total Graduates Employed in the Field
2021	0	0
2022	0	0

Student's Initials:	Date:	
Initial only after v	ou have had sufficie	ent time to read and understand the information.

# License Examination Passage Rates (includes data for the two calendar years prior to reporting)

Calendar Year	Number of Graduates in Calendar Year	Number of Graduates Taking Exam	Number Who Passed First Available Exam	Number Who Failed First Available Exam	Passage Rate
2021	0	0	0	0	N/A
2022	0	0	0	0	N/A

Licensure examination passage data is not available from the state agency administering the examination. We are unable to collect data from # graduates.

Student's Initials:	Date:	
Initial only after yo	ou have had sufficient time	to read and understand the information.

Student's Initials:

Middlebury Institute of International Studies at Monterey 460 Pierce Street Monterey, CA 93940 831-647-4000 | www.middlebury.edu/institute

### Salary and Wage Information (includes data for the two calendar years prior to reporting)

Annual salary and wages reported for graduates employed in the field.

Date:

		•		_			
Calendar	Graduates	Graduates	\$20,001	\$35,001	\$40,001	\$45,001	No Salary
Year	Available for	Employed in	-	-	-	-	Information
	Employment	Field	\$25,000	\$40,000	\$45,000	\$50,000	Reported
2021	0	0	0	0	0	0	0
2022	0	0	0	0	0	0	0

A list of sources used to substantiate salary disclosures is available from the school by contacting your academic advisor or a campus staff member.

Initial only after you have had sufficient time to read and understand the information.				
Cost of Educational Program				
Total charges for the program for students completing on-time in 2021: \$85,268. Additional charges may be incurred if the program is not completed on-time.				
Total charges for the program for students completing on-time in 2022: \$89,532. Additional charges may be incurred if the program is not completed on-time.				
Student's Initials:Date: Initial only after you have had sufficient time to read and understand the information.				



# **Federal Student Loan Debt**

Calendar Year(s)	Most recent three year cohort default rate, as reported by the United State Department of Educatio n.1	The percentage of enrolled students receiving federal student loans to pay for this program.	The average amount of federal student loan debt of graduates who took out federal student loans at this institution.	The percentage of graduates who took out federal student loans to pay for this program.
2021	0.1%	43%	\$62,530	51%
2022	0%	41%	\$64,289	48%

2022	0%	41%	\$64,289	48%
the percentage of	this school's students v	vho were more than 270	days (9 months) behind	phort Default Rate (CDR). It shows on their federal student loans within he U.S. Department of Education.
his fact sheet is fi elating to completion	you have had sufficientled with the Bureau for	Private Postsecondary es, starting salaries, or	_	on. of any information you may have rates, this fact sheet contains the
pe directed to the E	,	econdary Education at 2	2535 Capitol Oaks Drive,	ily answered by the institution may Suite 400, Sacramento, CA 95833,
Student Name - Pr	int			
Student Signature			Date	
20				
Jeff Dayton-J	lohnson		11/19/2023	

School Official	Date	
		Page 7 of 9
		i aye i Ui 3



#### **Definitions**

- "Number of Students Who Began the Program" means the number of students who began a program who were scheduled to complete the program within 100% of the published program length within the reporting calendar year and excludes all students who cancelled during the cancellation period.
- "Students Available for Graduation" is the number of students who began the program minus the number of students who have died, been incarcerated, or been called to active military duty.
- "Number of On-time Graduates" is the number of students who completed the program within 100% of the published program length within the reporting calendar year.
- "On-time Completion Rate" is the number of on-time graduates divided by the number of students available for graduation.
- "150% Graduates" is the number of students who completed the program within 150% of the program length (includes on-time graduates).
- "150% Completion Rate" is the number of students who completed the program in the reported calendar year within 150% of the published program length, including on-time graduates, divided by the number of students available for graduation.
- "Graduates Available for Employment" means the number of graduates minus the number of graduates unavailable for employment.
- "Graduates Unavailable for Employment" means the graduates who, after graduation, die, become incarcerated, are
  called to active military duty, are international students that leave the United States or do not have a visa allowing
  employment in the United States, or are continuing their education in an accredited or bureau-approved
  postsecondary institution.
- "Graduates Employed in the Field" means graduates who beginning within six months after a student completes the
  applicable educational program are gainfully employed, whose employment has been reported, and for whom the
  institution has documented verification of employment. For occupations for which the state requires passing an
  examination, the six months period begins after the announcement of the examination results for the first examination
  available after a student completes an applicable educational program.
- "Placement Rate Employed in the Field" is calculated by dividing the number of graduates gainfully employed in the field by the number of graduates available for employment.
- "Number of Graduates Taking Exam" is the number of graduates who took the first available exam in the reported calendar year.



- student completed a program.
- "Passage Rate" is calculated by dividing the number of graduates who passed the exam by the number of graduates who took the reported licensing exam.
- "Number Who Passed First Available Exam" is the number of graduates who took and passed the first available licensing exam after completing the program.
- "Salary" is as reported by graduate or graduate's employer.
- "No Salary Information Reported" is the number of graduates for whom, after making reasonable attempts, the school was not able to obtain salary information.

#### **STUDENT'S RIGHT TO CANCEL**

#### STUDENT'S RIGHT TO CANCEL

Students have the right to cancel their enrollment without any penalty or obligations and receive a full refund of charges paid through attendance at the first class session, or the seventh day after enrollment, whichever is later. After the end of the cancellation period, you also have the right to stop school at any time; and you have the right to receive a pro rata refund if you have completed 60 per cent or less of the scheduled days in the current payment period in your program through the last day of attendance.

A student who wishes to withdraw from the Middlebury Institute for academic or personal reasons may petition to do so at any time before the end of any semester. The petition may be obtained from the Records Office. Any refund of tuition will be based on the date of withdrawal. If you are using federal student financial aid funds to pay any portion of your tuition, you are only entitled to a refund of moneys not paid from federal student financial aid program funds. Cancellation shall occur when the student gives a dated, written notice of cancellation to MIIS. The written notice of cancellation, if sent by mail, is effective when deposited in the mail, properly addressed with postage prepaid, and does not require any particular form, so long as it is signed and dated. The student should keep proof of delivery from the post office until any tuition refund is received. If you are using federal student financial aid funds to pay any portion of your tuition, you are only entitled to a refund of moneys not paid from federal student financial aid program funds.

For the purpose of determining a refund under this section, a student shall be deemed to have withdrawn from a program of instruction when any of the following occurs:

- The student notifies the institution of the student's withdrawal or as of the date of the student's withdrawal, whichever is later.
- The institution terminates the student's enrollment for failure to maintain satisfactory progress; failure to abide
  by the rules and regulations of the institution; absences in excess of maximum set forth by the institution;
  and/or failure to meet financial obligations to the School.

NOTICE: YOU MAY ASSERT AGAINST THE HOLDER OF THE PROMISSORY NOTE YOU SIGNED IN ORDER TO FINANCE THE COST OF THE EDUCATIONAL PROGRAM ALL OF THE CLAIMS AND DEFENSES THAT YOU COULD ASSERT AGAINST THIS INSTITUTION, UP TO THE AMOUNT YOU HAVE ALREADY PAID UNDER THE PROMISSORY NOTE.

# SCHOOL PERFORMANCE FACT SHEET CALENDAR YEARS 2021 & 2022

Joint Master of Arts, International Trade & Economic Diplomacy and Master of Public Administration 4 semesters

#### On-Time Completion Rates (Graduation Rates)

Includes data for the two calendar years prior to reporting.

Calendar Year	Number of Students Who Began the Program	Students Available for Graduation	Number of On- Time Graduates	On-Time Completion Rate
2021	0	0	0	0%
2022	3	3	0	0%

Student's Initials:	_Date:
Initial only after you have ha	ad sufficient time to read and understand the information.

#### Job Placement Rates (includes data for the two calendar years prior to reporting)

Calendar	Number of	Number of	Graduates	Graduates	Placement Rate %
Year	Students Who Began Program	Graduates	Available for Employment	Employed in the Field	Employed in the Field
2021	0	0	0	0	0
2022	3	3	3	0	0

You may obtain from the institution a list of the employment positions determined to be in the field for which a student received education and training by contacting your academic advisor or a campus staff member.

### Gainfully Employed Categories (includes data for the two calendar years prior to reporting)

#### Part-Time vs. Full-Time Employment

Calendar Year	Graduate Employed in the Field 20-29 Hours Per Week	Graduates Employed in the Field at Least 30 Hours Per Week	Total Graduates Employed in the Field
2021	0	0	0
2022	0	0	0

#### Single Position vs. Concurrent Aggregated Position

Calendar Year	Graduates Employed in the Field in a Single Position	Graduates Employed in the Field in Concurrent Aggregated Positions	Total Graduates Employed in the Field
2021	0	0	0
2022	0	0	0



#### Self-Employed / Freelance Position

Calendar Year	Graduates Employed who are Self-	Total Graduates
	Employed or Working Freelance	Employed in the Field
2021	0	0
2022	0	0

#### **Institutional Employment**

Calendar Year	Graduates Employed in the Field who are Employed by the Institution, an Employer Owned by the Institution, or an Employer who Shares Ownership with the Institution.	Total Graduates Employed in the Field
2021	0	0
2022	0	0

Student's Initials:	Date:	
Initial only after v	ou have had sufficie	ent time to read and understand the information.

# License Examination Passage Rates (includes data for the two calendar years prior to reporting)

Calendar Year	Number of Graduates in Calendar Year	Number of Graduates Taking Exam	Number Who Passed First Available Exam	Number Who Failed First Available Exam	Passage Rate
2021	0	0	0	0	N/A
2022	0	0	0	0	N/A

Licensure examination passage data is not available from the state agency administering the examination. We are unable to collect data from # graduates.

Student's Initials:	Date:	
Initial only after yo	ou have had sufficient time	to read and understand the information.

Student's Initials:

Middlebury Institute of International Studies at Monterey 460 Pierce Street Monterey, CA 93940 831-647-4000 | www.middlebury.edu/institute

### Salary and Wage Information (includes data for the two calendar years prior to reporting)

Annual salary and wages reported for graduates employed in the field.

Date:

		•		_			
Calendar	Graduates	Graduates	\$20,001	\$35,001	\$40,001	\$45,001	No Salary
Year	Available for	Employed in	-	-	-	-	Information
	Employment	Field	\$25,000	\$40,000	\$45,000	\$50,000	Reported
2021	0	0	0	0	0	0	0
2022	0	0	0	0	0	0	0

A list of sources used to substantiate salary disclosures is available from the school by contacting your academic advisor or a campus staff member.

Initial only after you have had sufficient time to read and understand the information.
Cost of Educational Program
Total charges for the program for students completing on-time in 2021: \$85,268. Additional charges may be incurred if the program is not completed on-time.
Total charges for the program for students completing on-time in 2022: \$89,532. Additional charges may be incurred if the program is not completed on-time.
Student's Initials:Date: Initial only after you have had sufficient time to read and understand the information.



# **Federal Student Loan Debt**

Calendar Year(s)	Most recent three year cohort default rate, as reported by the United State Department of Educatio n.1	The percentage of enrolled students receiving federal student loans to pay for this program.	The average amount of federal student loan debt of graduates who took out federal student loans at this institution.	The percentage of graduates who took out federal student loans to pay for this program.
2021	0.1%	43%	\$62,530	51%
2022	0%	41%	\$64,289	48%

2022	0%	41%	\$64,289	48%
the percentage of	this school's students v	vho were more than 270	days (9 months) behind	phort Default Rate (CDR). It shows on their federal student loans within he U.S. Department of Education.
his fact sheet is fi elating to completion	you have had sufficientled with the Bureau for	Private Postsecondary es, starting salaries, or	_	on. of any information you may have rates, this fact sheet contains the
pe directed to the E	,	econdary Education at 2	2535 Capitol Oaks Drive,	ily answered by the institution may Suite 400, Sacramento, CA 95833,
Student Name - Pr	int			
Student Signature			Date	
20				
Jeff Dayton-J	lohnson		11/19/2023	

School Official	Date	
		Page 7 of 9
		- 0



#### **Definitions**

- "Number of Students Who Began the Program" means the number of students who began a program who were scheduled to complete the program within 100% of the published program length within the reporting calendar year and excludes all students who cancelled during the cancellation period.
- "Students Available for Graduation" is the number of students who began the program minus the number of students who have died, been incarcerated, or been called to active military duty.
- "Number of On-time Graduates" is the number of students who completed the program within 100% of the published program length within the reporting calendar year.
- "On-time Completion Rate" is the number of on-time graduates divided by the number of students available for graduation.
- "150% Graduates" is the number of students who completed the program within 150% of the program length (includes on-time graduates).
- "150% Completion Rate" is the number of students who completed the program in the reported calendar year within 150% of the published program length, including on-time graduates, divided by the number of students available for graduation.
- "Graduates Available for Employment" means the number of graduates minus the number of graduates unavailable for employment.
- "Graduates Unavailable for Employment" means the graduates who, after graduation, die, become incarcerated, are
  called to active military duty, are international students that leave the United States or do not have a visa allowing
  employment in the United States, or are continuing their education in an accredited or bureau-approved
  postsecondary institution.
- "Graduates Employed in the Field" means graduates who beginning within six months after a student completes the
  applicable educational program are gainfully employed, whose employment has been reported, and for whom the
  institution has documented verification of employment. For occupations for which the state requires passing an
  examination, the six months period begins after the announcement of the examination results for the first examination
  available after a student completes an applicable educational program.
- "Placement Rate Employed in the Field" is calculated by dividing the number of graduates gainfully employed in the field by the number of graduates available for employment.
- "Number of Graduates Taking Exam" is the number of graduates who took the first available exam in the reported calendar year.



- student completed a program.
- "Passage Rate" is calculated by dividing the number of graduates who passed the exam by the number of graduates who took the reported licensing exam.
- "Number Who Passed First Available Exam" is the number of graduates who took and passed the first available licensing exam after completing the program.
- "Salary" is as reported by graduate or graduate's employer.
- "No Salary Information Reported" is the number of graduates for whom, after making reasonable attempts, the school was not able to obtain salary information.

#### **STUDENT'S RIGHT TO CANCEL**

#### STUDENT'S RIGHT TO CANCEL

Students have the right to cancel their enrollment without any penalty or obligations and receive a full refund of charges paid through attendance at the first class session, or the seventh day after enrollment, whichever is later. After the end of the cancellation period, you also have the right to stop school at any time; and you have the right to receive a pro rata refund if you have completed 60 per cent or less of the scheduled days in the current payment period in your program through the last day of attendance.

A student who wishes to withdraw from the Middlebury Institute for academic or personal reasons may petition to do so at any time before the end of any semester. The petition may be obtained from the Records Office. Any refund of tuition will be based on the date of withdrawal. If you are using federal student financial aid funds to pay any portion of your tuition, you are only entitled to a refund of moneys not paid from federal student financial aid program funds. Cancellation shall occur when the student gives a dated, written notice of cancellation to MIIS. The written notice of cancellation, if sent by mail, is effective when deposited in the mail, properly addressed with postage prepaid, and does not require any particular form, so long as it is signed and dated. The student should keep proof of delivery from the post office until any tuition refund is received. If you are using federal student financial aid funds to pay any portion of your tuition, you are only entitled to a refund of moneys not paid from federal student financial aid program funds.

For the purpose of determining a refund under this section, a student shall be deemed to have withdrawn from a program of instruction when any of the following occurs:

- The student notifies the institution of the student's withdrawal or as of the date of the student's withdrawal, whichever is later.
- The institution terminates the student's enrollment for failure to maintain satisfactory progress; failure to abide
  by the rules and regulations of the institution; absences in excess of maximum set forth by the institution;
  and/or failure to meet financial obligations to the School.

NOTICE: YOU MAY ASSERT AGAINST THE HOLDER OF THE PROMISSORY NOTE YOU SIGNED IN ORDER TO FINANCE THE COST OF THE EDUCATIONAL PROGRAM ALL OF THE CLAIMS AND DEFENSES THAT YOU COULD ASSERT AGAINST THIS INSTITUTION, UP TO THE AMOUNT YOU HAVE ALREADY PAID UNDER THE PROMISSORY NOTE.